| FSA0 Balan | 01 ce sheet | A | В |
|---------------|--|--------------------------------------|-----------------------|
| 1 | Is this report on behalf of a UK consolidation group? | Yes/No |] |
| 2 | If yes, please list the firm reference numbers of the other firms in the consolidation | group. Index number 1 n | FRN |
| 3 | If no (to data element 1), is this a solo-consolidated report? | Yes/No |] |
| 5 | Assets Cash and balances at central banks (excludes client money) | A Trading book | B Non-trading book |
| 6 | Credit items in the course of collection from banks | | |
| 7 | Securities eligible for use in central bank operations | | |
| 8 | Deposits with, and loans to, credit institutions | | |
| 9 | Loans and advances to customers | | |
| 10 | Debt securities | | |
| 11 | Equity shares | | |
| 12 | Investment in group undertakings | | |
| 13 | Reverse repurchase agreements and cash collateral on securities borrowed | | |
| 14 | Derivatives | | |
| 15 16 | Goodwill Other intangible assets | | |
| 17 | Tangible fixed assets | | |
| 18 | Prepayments and accrued income | | |
| 19 | Other assets | | |
| 20 | Total assets | | |
| | Liabilities | (both trading and non-trading) | |
| 21 | Own bank notes issued | Α | 1 |

| 21 | Own bank notes issued | |
|----------------------------------|--|--|
| 22 | Items in the course of collection due to other banks | |
| 23 | Deposits from banks and building societies, including overdrafts and loans from them | |
| 24 25 26 27 28 29 | Customer accounts of which Retail E-money Corporate Intra-group Other | |
| 30 | Trading liabilities | |
| 31 32 | Debt securities in issue, excluding covered bonds Covered bonds | |
| 33 | Derivatives | |
| 34 | Liabilities in respect of sale and repurchase agreements, and cash collateral received for securities lent | |
| 35 | Retirement benefit liabilities | |
| 36 | Taxation liabilities | |
| 37 | Provisions | |
| 38 | Subordinated liabilities | |
| 39 | Accruals and deferred income | |

- 40 Other liabilities
- 41 Subtotal
- 42 Called up share capital, including partnership, LLP and sole trader capital
- 43 Reserves
- 44 Minority interests
- 45 Total liabilities and equity
 - Memorandum items

| | Derivatives | Notional contract amount | Reportin | g date value |
|----|--|-----------------------------|----------|--------------|
| | | | Assets | Liabilities |
| 46 | Foreign exchange | A | В | С |
| 47 | Interest rate | | | |
| 48 | Credit derivatives | | | |
| 49 | Equity and stock index | | | |
| 50 | Commodity | | | |
| 51 | Other | | | |
| 52 | Total | | | |
| 53 | Total after accounting netting | | | |
| 54 | Other items Direct credit substitutes | | | |
| 55 | Transaction related contingents | | | |
| 56 | Trade-related contingents | | | |
| 57 | Asset sales with recourse | | | |
| 58 | Forward asset purchases | | | |
| 59 | Forward forward deposits placed | | | |
| 60 | Uncalled partly-paid shares and securities | | | |
| 61 | NIFs and RUFs | | | |
| ~~ | | | | |

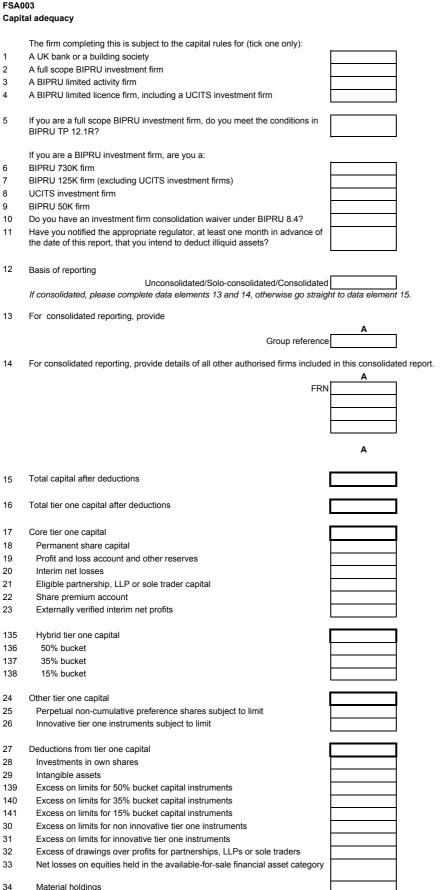
- 62 Endorsement of bills
- 63 Other commitments
- 64 Client Money
- 65 Number of customers

FSA002 Income statement

| Incomo | | ۸ | в |
|----------|--|-------------------------------|-------|
| income | statement | A Of which Trading book | Total |
| 1 | Financial & operating income - total | | Total |
| • | | | |
| 2 | Interest income |] | |
| 3 | of which on retail secured loans | | |
| 4 | on retail unsecured loans (including bank deposits) | | |
| 5 | on card accounts | | |
| 6 | other | l | |
| 7 | Fee and commission income | Γ | |
| 8 | of which Gross commission and brokerage | - | |
| 9 | Performance fees | | |
| 10 | Investment management fees | | |
| 11 | Investment advisory fees | - | |
| 12 | Corporate finance | | |
| 13 14 | UCITS management fees Other fee and commission income | | |
| 14 | Other lee and commission income | L | |
| 15 | Trading income (losses) | | |
| 16 | of which on trading investments | - | |
| 17 | charges on UCITS sales / redemptions | | |
| 18 | on foreign exchange | | |
| 19 | other trading income | L | |
| 20 | Gains (losses) arising from non-trading instruments |] | |
| | | L | |
| 21 | Realised gains (losses) on financial assets & liabilities (other than HFT and FVTPL) | | |
| | | - | |
| 22 | Dividend income | l | |
| 23 | Other operating income | ٦ | |
| 25 | | L | |
| 24 | Gains (losses) on disposals of HFS non-current assets & discontinued operations |] | |
| | | | |
| 25 | Financial & operating charges | | |
| 26 | Interest paid | 1 | |
| 27 | of which on bank and building society deposits | • | |
| 28 | on retail deposits | • | |
| 29 | on corporate deposits | | |
| 30 | on intra-group deposits | | |
| 31 | on other items | | |
| 32 | Foo and commission exponse | Г | |
| 52 | Fee and commission expense | L | |
| 33 | Other operating expenses |] | |
| | | | |
| 34 | Other costs | | |
| 35 | Staff expenses | Г | 1 |
| 36 | of which staff costs (ie non-discretionary) | • | |
| 37 | charges for discretionary staff costs | • | |
| | | L | |
| 38 | General administrative expenses | | |
| | | г | |
| 39 | Depreciation & amortisation | l | |
| 40 | Impairment/Provisions | 1 |] |
| - | | L | |
| 41 | Other charges | [| |
| 40 | Chara of profit (loopoo) of popooiston | г | 1 |
| 42 | Share of profit (losses) of associates | l | |
| 43 | Exceptional items | 1 | |
| | | L | |

FSA002 continued


| FSAUUZ | continued | | |
|--------|--|---|--|
| 44 | Profit (loss) before tax | | |
| 45 | Tax expense (income) | | |
| 46 | Net profit (loss) | l | |
| Memora | andum items | | |
| 47 | Dividends paid during year | | |
| 48 | Give details here of exceptional items | Т | |
| 40 | | | |



| | | Α |
|----------|---|-----------------|
| 36 | I oper tier two capital | |
| 36 37 | Upper tier two capital Excess on limits for tier one capital transferred to upper tier two capital | └──── ┤ |
| 38 | Upper tier two capital instruments | |
| 39 | Revaluation reserve | |
| 40 | General/collective provisions | |
| 41 | Surplus provisions | |
| | | |
| 42 | Lower tier two capital | |
| 43 | Lower tier two capital instruments | |
| 44 | Excess on limits for lower tier two capital | |
| | | |
| 45 | Deductions from tier two capital | |
| 46 | Excess on limits for tier two capital | |
| 47 | Other deductions from tier two capital | |
| | | |
| 48 | Deductions from total of tiers one and two capital | |
| 49 | Material holdings | |
| 50 | Expected loss amounts and other negative amounts | |
| 51 | Securitisation positions | |
| 52 | Qualifying holdings | |
| 53 | Contingent liabilities | |
| 54 | Reciprocal cross-holdings | |
| 55 | Investments that are not material holdings or qualifying holdings | |
| 56 | Connected lending of a capital nature | |
| | | |
| 57 | Total tier one capital plus tier two capital after deductions | |
| | | |
| 58 | Total tier three capital | |
| 59 | Excess on limits for total tier two capital transferred to tier three capital | |
| 60 | Short term subordinated debt | |
| 61 | Net interim trading book profit and loss | |
| 62 | Excess on limit for tier three capital | |
| | | |
| 63 | Unused but eligible tier three capital (memo) | |
| | | |
| 64 | Total capital before deductions | |
| | | |
| 65 | Deductions from total capital | |
| 66 | Excess trading book position | |
| 67 | Illiquid assets | |
| 68 | Free deliveries | |
| | | |
| 69 | Base capital resources requirement | |
| | | |
| 70 | Total variable capital requirement | |
| 71 | Variable capital requirement for UK banks and building societies | |
| 72 | Variable capital requirement for full scope BIPRU investment firms | |
| 73 | Variable capital requirement for BIPRU limited activity firms | |
| 74 | Variable capital requirement for BIPRU limited licence firms | |
| 75 | Variable capital requirement for UCITS investment firms | |
| 70 | | · |
| 76 | Variable capital requirements to be met from tier one and tier two capital | |
| 77 | Tatel gradit rick conital comparent | |
| 77 79 | Total credit risk capital component | μ |
| 78 | Credit risk for UK consolidation group reporting calculated under non-EEA rules | |
| 79 | rules Credit risk capital requirements under the standardised approach | |
| 80 | Credit risk capital requirements under the IRB approach | |
| 81 | | |
| 82 | Under foundation IRB approach Retail IRB | |
| 83 | | |
| 84 | Under advanced IRB approach Other IRB exposures classes | |
| 04 | Onici indexposuies Classes | |
| 85 | Total operational risk capital requirement | · |
| 65 86 | Operational risk for UK consolidation group reporting calculated under non- | ┡ ─────┩ |
| 00 | EEA rules | |
| 87 | Operational risk basic indicator approach | |
| 88 | Operational risk standardised/alternative standardised approaches | |
| 89 | Operational risk advanced measurement approaches | |

Page 2

FSA003





Α

Individual Capital Guidance - general purpose capital Capital Planning Buffer 143 Draw Down of Capital Planning Buffer 110 Surplus/(deficit) total capital over ICG Surplus/(deficit) general purposes capital over ICG

Capital resources requirement arising from capital floors

Individual Capital Guidance - total capital resources

Surplus/(deficit) total capital over ICG and Capital Planning Buffer 144 Surplus/(deficit) general purposes capital over ICG and Capital Planning 145 Buffer

MEMORANDUM ITEMS

- 112 Value of portfolio under management - UCITS investment firms
 - Prudential filters

91

92

93

94

95

96

97

98

99

100

101

102

103

104

105

106

107

108

109 142

111

Counterparty risk capital component

Total market risk capital requirement

calculated under non-EEA rules

approaches (TSA)

Equity PRR

CIU PRR

Other PRR

Solvency ratio (%)

Interest rate PRR

Commodity PRR

Foreign currency PRR

Concentration risk capital component

Surplus (+) / Deficit (-) of own funds

Fixed overhead requirement

Capital requirements for which tier three capital may be used

Market risk capital requirement for UK consolidation group reporting

Position, foreign exchange and commodity risks under standardised

Position, foreign exchange and commodity risks under internal models (IM)

- 113 Unrealised gains on available-for-sale assets
- Unrealised gains (losses) on investment properties 114
- 115 Unrealised gains (losses) on land and buildings Unrealised gains (losses) on debt instruments held in the available for sale 116
- category 117 Unrealised gains (losses) on cash flow hedges of financial instruments
- 118 Unrealised gains (losses) on fair value financial liabilities
- Defined benefit asset (liability) 119
- 120 Deficit reduction amount if used
- 121 Deferred acquisition costs (deferred income) (DACs/DIRs)

Minority interests

- 122 Minority interests included within capital resources
- 123 of which: innovative tier one instruments

Profits

- 124 Profits not externally verified at the reporting date but subsequently verified
- Total capital after deductions after profits have been externally verified 125

Allocation of deductions between tier one and two capital

- 126 Material insurance holdings excluded from allocation
- Allocated to tier one capital 127
- 128 Allocated to tier two capital

Firms on the IRB/AMA approaches

- 129 Total capital requirement under pre-CRD rules
- Total credit risk capital component under pre-CRD 130
- Expected loss amounts wholesale, retail and purchased receivables 131
- 132 Expected loss amounts - equity
- Total value adjustments and provisions eligible for the "EL less provisions" 133 calculation under IRB
- Total deductions from tier 1 and tier 2 capital according to pre-CRD rules 134













Credit risk

| Breakdown under the Standardised Approach by exposure classes Adjustment) 1 Total Image: Contral governments or central banks Image: Contral governments or local authoritites Image: Contral gov | | A Capital requirement | B Exposure value | C Expected loss | D Individual Impairment | E Collective Impairment | F Other (Credit valuation |
|--|---|------------------------------------|-------------------------------|------------------------------|--------------------------------------|-------------------------------|--|
| 2 Central governments or central banks | Breakdown under the Standardised Approach by exposure classes | | | | | | Adjustment) |
| 3 Regional governments or local authoritites | 1 Total | | | | | | |
| 4 Administrative bodies and non-commercial undertakings | 2 Central governments or central banks | | | | | | |
| 5 Multilateral development banks | 3 Regional governments or local authoritites | | | | | | |
| 6 International organisations | 4 Administrative bodies and non-commercial undertakings | | | | | | |
| 7 Institutions | 5 Multilateral development banks | | | | | | |
| 8 Corporates | 6 International organisations | | | | | | |
| 9 Retail Image: Construction of the second seco | 7 Institutions | | | | | | |
| 37 Secured by mortgages on residential property | 8 Corporates | | | | | | |
| 38 Secured by mortgages on commercial real estate | 9 Retail | | | | | | |
| 11 Past due items | 37 Secured by mortgages on residential property | | | | | | |
| 12 Items belonging to regulatory high risk categories | 38 Secured by mortgages on commercial real estate | | | | | | |
| 13 Covered bonds | 11 Past due items | | | | | | |
| 14 Securitisation positions | 12 Items belonging to regulatory high risk categories | | | | | | |
| 15 Short term claims on institutions and corporates | 13 Covered bonds | | | | | | |
| 16 Collective investment undertakings | 14 Securitisation positions | | | | | | |
| | 15 Short term claims on institutions and corporates | | | | | | |
| 17 Other items | 16 Collective investment undertakings | | | | | | |
| | 17 Other items | | | | | | |

Breakdown under the Foundation IRB

18 Total

- 19 Central governments and central banks
- 20 Institutions
- 21 Corporates
- 22 Of which: to corporate SME BIPRU 4.4.59 to BIPRU 4.4.60
- 39 Of which: to specialised lending BIPRU 4.5

Breakdown of Retail IRB

- 23 Total
- 24 Retail mortgages
- 25 Qualifying Revolving Retail Exposures
- 26 Retail SME
- 27 Other retail

Breakdown under Advanced IRB

28 Total

29 Central governments and central banks

30 Institutions

- 31 Corporates
- 32 Of which: to corporate SME BIPRU 4.4.59 to BIPRU 4.4.60
- 40 Of which: to specialised lending BIPRU 4.5

Breakdown of other IRB exposure classes

33 Total

- 34 Equity claims
- 35 Securitisation positions
- 36 Non-credit obligation assets

| | • | | | | | | |
|---|-----|---|----------|-----|-------|--|--|
| | | | | | | | |
| | | | | L | L | | |
| | | | | | | | |
| | | 1 | | r I | r | | |
| | . | | ļ | | | | |
| | | | | | | | |
| | | | | | | | |
| | | | | | | | |
| | | | | | | | |
| | | | | | | | |
| | | _ | | _ | _ | | |
| | | | | | | | |
| | | | | | | | |
| | | | | | | | |
| | | | | | | | |
| | | | | | | | |
| | | | | | | | |
| ļ | . 1 | | | L | l | | |
| | | | | | | | |
| | i | | | | í I | | |
| | | | | | | | |
| | | | <u> </u> | L | | | |
| | | | | | | | |
| | | | | | l | | |

Market risk

Note: In this table numerical references correspond with those shown on the online submission form and are not presented here in strict numerical order.

| | | А | В | С | D | E | F | G |
|----|---|-------|---------------------|-----|-----|-----|-------|-------|
| | Interest rate risk General interest rate risk | USD | GBP | EUR | CHF | YEN | Other | Total |
| 1 | Valuations of longs | 030 | GDP | LUK | СПГ | TEN | Other | TULAI |
| 2 | Valuation of shorts | | | | | | | |
| 3 | PRR (as per handbook) | | | | | | | |
| | Specific interest rate risk | | | | | | | |
| | Amount by risk bucket | | | | | | | Total |
| 4 | 0.00% | | | | | | | |
| 5 | 0.25% | | | | | | | |
| 6 | 1.00% | | | | | | | |
| 7 | 1.60% | | | | | | | |
| 8 | 8.00% | | | | | | | |
| 9 | 12.00% | | | | | | | |
| 10 | PRR | | | | | | | |
| | | | | | | | | |
| 66 | Net long securitisation (excl. re-securitisation) expos | | | | | | | |
| 67 | Net short securitisation (excl. re-securitisation) expo | | dity facilities PRI | ~ | | | | |
| 68 | Net long re-securitisation exposures/unrated liquidity | | | | | | | |
| 69 | Net short re-securitisation exposures/unrated liquidi | | | | | | | |
| 12 | Ordinary CDS (outside correlation trading portfolio) | | | | | | | |
| 13 | Securitisation CDS (outside correlation trading portfo | | | | | | | |
| 14 | Basic interest rate PRR calculation for equity instrur | nents | | | | | | |
| 15 | Option PRR for interest rate positions | | | | | | | |

- 16 CAD1 PRR for interest rate positions
- 17 Other PRR
- Correlation trading portfolio Net long positions PRR Correlation trading portfolio Net short positions PRR 70
- 71

| 10 | Total interact rate DDD | | | | |
|----|--------------------------|--|--|--|--|
| 10 | l otal interest rate PRR | | | | |

| | Equity risk General equity risk (or simplified) | USD | GBP | EUR | CHF | YEN | Other | Total |
|----|--|-----|-----|-----|-----|-----|-------|-------|
| 19 | Valuations of longs | | | | | | | |
| 20 | Valuation of shorts | | | | | | | |
| 21 | PRR | | | | | | | |


| FSA005 co | ntinued Specific equity risk by risk bucket | A USD | B GBP | C EUR | D CHF | E YEN | F Other | G Total |
|--|---|-----------------|-------------|----------|----------|----------|------------|------------|
| 23 | Qualifying equity indices | | | | | | | |
| 82 65 25 | All equities, and other equities indices or equity Convertible adjustment PRR | baskets | | | | | | |
| 26 27 28 | Option PRR for equity positions CAD 1 PRR for equity positions Other PRR | | | | | | | |
| 29 | Total Equity PRR | | | | | | | |
| 30 31 32 33 34 35 36 37 38 39 | Commodity Risk Valuation of longs Valuation of shorts Outright PRR Spread PRR Carry PRR Simplified PRR Total PRR Option PRR for commodity positions CAD 1 PRR for commodity positions Other PRR | Precious metals | Base metals | softs | energy | other | | Total |
| 40 | Total Commodity PRR | | | | | |] | |
| 41 42 43 | Foreign currency risk General foreign currency risk Total net long positions Total net short positions Net gold position | USD | GBP | EUR | CHF | YEN | Other | Total |

| 44 | PRR | | | | |
|----|-----|--|--|--|--|
| | | | | | |

| FSA005 co | ontinued | A USD | B GBP | C EUR | D CHF | E YEN | F Other | G Total |
|--|---|----------|----------|----------|----------|----------|------------|------------|
| 45 46 47 | Option PRR for foreign currency CAD 1 PRR for foreign currency Other | | | | | | | |
| 48 | Total foreign currency PRR | | | | | | | |
| 49 50 51 | Collective investment undertaking risk General CIU risk Total net long positions Total net short positions PRR | USD | GBP | EUR | CHF | YEN | Other | Total |
| 52 53 54 | Option PRR for CIU CAD 1 PRR for CIU Other PRR | | | | | | | |
| 55 | Total CIU PRR | | | | | | | |
| 56 | Other PRR Any other PRR | | | | | | | |
| 57 58 59 72 73 74 75 76 77 78 | Internal models-based charges Multiplier Previous day's VaR PRR Average of previous 60 days VaR SVaR Multiplier Latest SVaR Average of previous 60 days SVaR Latest Incremental Risk Charge Average of previous 12 weeks Incremental Risk Cha Latest All Price Risk Measure Average of previous 12 weeks All Price Risk Measure | | | | | | | |


- 79
- Standard Rules charge for net long correlation trading portfolio products in APR model Standard Rules charge for net short correlation trading portfolio products in APR model All Price Risk Floor Charge 80
- 81

Add-ons



Total Add-ons 64

- Internal models-based PRR 61
- GRAND TOTAL PRR 62



FSA006 Market risk - supplementary data

Daily outturn data

| | Closing P&L date | VaR confidence level | Holding period (days) | Business unit code | Currency | Value at risk | BIPRU 7.10 cleaned P&L | Starting P&L date | which VaR | | | BIPRU 7.10 hypothetical P&L |
|---|---------------------|----------------------------|--------------------------|-----------------------|----------|---------------|------------------------|----------------------|-----------|---|---|-----------------------------------|
| 1 | A | В | С | D | E | F | G | Н | J | К | L | М |
| | 1 | | | | | | | | | | | |
| | 2 | | | | | | | | | | | |
| r | 1 | | | | | | | | | | | |

Operational risk

| Opera | ational risk | | | | The Standardised Approach (and Alternative Standardised Approach) | Advanced Measurement Approach | |
|----------------------------------|--|--|---|-----------------------|--|-------------------------------------|------------|
| | | | | | А | В | |
| 1 | Approach adopte | ed (Yes/No) | | | | | Ī |
| | Fill in the columns | for each approach | that is adopted | | · | | - |
| | | indicator - 3 year | average | | | | |
| 2 | corporate finance | | | | | | |
| 3 | trading and sale | S | | | | | |
| 4 | retail brokerage | | | | | | |
| 5 | commercial ban | king | | | | | |
| 6 | retail banking | | | | | | |
| 7 | payment and se | | | | | | |
| 8 | - agency services | | | | | | |
| 9 | - asset managem | ent | | | | | |
| 10 11 12 13 14 15 | Nominal amount - retail banking - commercial ban Capital requirement Expected loss cap | nts before risk tran tured in business p ation due to risk tra | ances - 3 year ave sfer mechanisms a practice excluded fi | and expected loss ded | | | |
| Opera | ational risk losses | - AMA firms only | | | | | |
| 16 | Gross loss amou | int for the whole p | period | | | | |
| 17 | Total number of | loss events | | | | | |
| | Date event added to loss | Date of loss event | Gross Loss Amount | Certainty of loss | Business line | Event type | Commentary |
| 18 | database | _ | | _ | _ | _ | 0 |
| 1 | A | В | С | D | <u> </u> | F | G |
| 2 | | | | | | | |
| 2 | | | | | | | |
| | | | | | | | |

Large exposures

| | Α | в |
|---|------------------------|-----|
| 1 Is this report by a UK consolidation group under BIPRU 8 Ann 1R? | | |
| For consolidated reporters only 2 List the Firm Reference Numbers of the members of the UK consolidation group | Index no 1 n | FRN |
| For unconsolidated/solo-consolidated reporters only 3 Is the firm a member of a UK integrated group | | |

Part 1: Large exposures at the reporting date (other than to members of integrated groups under BIPRU 10.8 or BIPRU 10.9) A

| 4 Capital | resources | under | BIPRU | 10.5 |
|-----------|-----------|-------|-------|------|
| | | | | |

| 5.3R | |
|------|--|
| | |
| | |

| | в |
|--------------------------|---|
| Capital resources (BIPRU | |
| 10.5.4R) | |

| E | xposure no | Counterparty name (or group | Gross exposure | | | | Exposure | | | | Of w | nich | | | Trading book | concentratio | n risk | CNCOM | PD % | LGD % | | Credit risk |
|---|------------|-----------------------------|----------------|-------------------------------------|---|----------------------|------------------------------------|----------|------------------------------|------|------------------------------|---------------|---------------------------|---|--------------|--------------|----------|-------|----------|-------|---|----------------------------|
| | | name) | | resources under BIPRU 10.5.3R | | credit protection | after credit risk mitigation | Exempt e | exposures | | | Non-exempt ex | posures | | excesses | | | | | | | capital requireme nt |
| | | | | _ | | | | Amount | % of capital resources | book | % of capital resources | Trading book | % of capital resources | | resources | | for more | | | | | |
| 5 | A | В | C | D | W | X | E | F | G | н | J | к | L | м | N | Р | Q | R | S | Т | U | v |
| 1 | | | | | | | | | | | | | | | | | | | | | | |
| | | | | | I | | | | <u> </u> | | | | | | | I | | | <u> </u> | | | |
| n | | | | | | | | | | | | | | | | | | | | | | |
| Т | otal | | | | | | | | | | | | | | | | | | | | | |

6 I confirm that the firm has notified the appropriate regulator under SUP 15.3.11R of all exposures that have exceeded, or will exceed, the limits set out in BIPRU 10.5.6R (tick to confirm)

Part 2: Details of connected counterparties at the reporting date

| | Exposure no | | | | | | Exposure | | | | Of wh | nich | | |
|---|-------------|---|---|--------------------------|------------|---|----------------------|----------|----------|-------------------------|-------|---------------|---------|-------------|
| | | individually above 2.5% capital resources) | | resources under BIPRU | protection | | after credit risk | Exempt e | xposures | | | Non-exempt ex | posures | |
| | | | | 10.5.3R | | | mitigation | Amount | | Non- trading book | % | Trading book | % | Aggregate % |
| 7 | А | в | с | D | N | o | Е | F | G | н | J | к | L | м |
| | 1 | Individually <2.5% of capital resources | | | | | | | | | | | | |
| | 2 | | | | | | | | | | | | | |
| | | | | | | | | | | | | | | |
| | n | | | | | | | | | | | | | |
| | | | | | | | | | | | | | | |

FSA008 continued

Unconsolidated or solo-consolidated reporters only Part 4: Significant transactions with the mixed activity holding company and its subsidiarie

| Transaction | Counterparty name | Transaction or | |
|-------------|-------------------|----------------|-------------|
| no | | exposure value | e resources |
| | | | |
| | | | |
| | | | |
| A | в | С | D |
| 1 | | | |
| | | | |
| n | | | |

FSA009 Key data

[deleted]

FSA010 Mismatch liquidity

FSA011 **Building society liquidity**

| 9 | SDL at reporting date | Amount | |
|----|---|-----------------------------|-------|
| | Amounts of 8 day liquidity at any time during the r | nonth (end of day bala A | ance) |
| | | Amount | D |
| 12 | Building society holdings - at reporting date | | |

Specialist data

- 13 Business assets not FSRP as % of business assets
- 14 Deposits and loans as % of SDL
- 15 Amount of offshore deposits
- 16 Large shareholdings as % of SDL

| 1 | 1 |
|---|---|
| | |
| | |
| | |
| | |
| | |
| | |

С Date

FSA012 Non-deposit-taking EEA bank liquidity

FSA013 Stock liquidity [Deleted]

FSA014 Forecast data from firms

А

| Profita 1 | bility (for the financial year) Net interest income | |
|--------------|--|--|
| 2 | Other income | |
| 3 | Expenditure | |
| 4 | Impairment / provisions | |
| 5 | Total profit before tax and minority interests | |
| 6 | Net profit (loss) | |
| Balanc 7 | ce sheet Cash and balances at central banks | |
| 8 | Loans and advances to customers | |
| 9 | Investments | |
| 10 | Customer accounts | |
| 11 | Deposits by banks, including overdrafts | |
| 12 | Total assets/liabilities | |
| Capita | l adequacy | |
| 13 | Total capital after deductions | |
| 14 | Variable capital requirement at the end of period | |

32


FSA015 Sectoral information, including arrears and impairment


| | А | в | с | D | E | F | G | н | | J | к | L | м | N | Р | Q |
|---|----------------------------|-------------|-----------|---------------|---------------|-------------|-------|------------------------------|---|---------------|---|------------|---|-------------------------------------|-------------------------------------|---|
| | All balances (customer) | | Balances | of accountsin | arrears/defau | ilt by band | | All balances (accounting) | | of recoveries | New individual impairment (charged to IS) | impairment | Other adjust's (acquisition/dis posal/fx adj) | Individual Impairment balance | Collective Impairment balance | Balances of loans with individual impairment |
| | at period end | 1.5 < 2.5 % | 2.5 < 5 % | 5.0 < 7.5 % | 7.5 < 10 % | >=10% | TOTAL | at period end | | in period | in period | in period | in period | at end of period | at end of period | at end of period |
| Retail sector | | | | | | | | | | | | | | | | |
| UK: | | | | | | | | | | | | | | | | |
| 1 st charge mortgages to individuals (per MLAR) | | | | | | | | | | | | | | | | |
| 2 Other fully secured loans to individuals | | | | | | | | | | | | | | | | |
| 3 Partially secured exposures to individuals | | | | | | | | | | | | | | | | |
| 4 Card accounts (credit cards/storecards) | | | | | | | | | ĺ | | | | | | | |
| 5 Unsecured exposures to individuals | | | | | | | | | ĺ | | | | | | | |
| 6 Retail SME | | | | | | | | | | | | | | | | |
| Non-UK: | | | | | | | | | ĺ | | | | | | | |
| 7 Fully secured exposures to individuals | | | | | | | | | ĺ | | | | | | | |
| 8 Partially secured exposures to individuals | | | | | | | | | | | | | | | | |
| 9 Unsecured exposures to individuals | | | | | | | | | ĺ | | | | | | | |
| 10 Retail SME (secured and unsecured) | | | | | | | | | | | | | | | | |
| 11 Sub-tota | | | | | | | | | | | | | | | | |


Impaired Ioans: o/w bals unsecured

| | | | Past due | past due: o/w impaired | Other impaired | ln Ic b |
|----|---|------------|------------|---------------------------|----------------------|---------------|
| | Corporate sector (inc SME) | | | | | u |
| | UK: | | | | | Т |
| 12 | UK commercial real estate (secured and un | secured) | | | | Т |
| 13 | Other fully secured lending | | | | | T |
| 14 | Other partially secured lending | | | | | T |
| 15 | Unsecured lending | | | | | T |
| | Non UK: | | | | | Т |
| 16 | Non-UK commercial real estate (secured & | unsecured) | | | | T |
| 17 | Other fully secured lending | | | | | Т |
| 18 | Other partially secured lending | | | | | T |
| 19 | Unsecured lending | | | | | T |
| 20 | - | Sub-total | | | | Т |
| | Financial sector | | | | | |
| 21 | Exposures to UK financial institutions | | | | | Т |
| | Exposures to on-UK financial institutions | | | | | + |
| 23 | | Sub-total | | | | + |
| | | | | 1 | | |
| | Non-financial institutions (incl governme | nt) | - | | | _ |
| | UK | | | | | _ |
| | Non-UK | | | | | |
| 26 | | Sub-total | | | | _ |
| | | | In default | Other | MTM value o | of |
| | | | | impaired | Impaired balances | |
| | | | | | Dalances | |
| | Debt instruments (banking book) | | | | | _ |
| | UK collateralised debt obligations | | | | | |
| | Other UK asset backed securities | | | | | |
| 29 | Other UK securities | | | | | |
| 30 | Other non-UK securities | | | | | |
| 31 | | Sub-total | 1 | 1 | | 1 |

Total







FSA016 Solo consolidation data

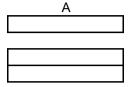
5

Aggregate use of solo-consolidation at the reporting date

- 1 Number of subsidiaries included in the solo-consolidation
- 2 Book value of investments included in solo-consolidation EEA incorporated
- 3 Book value of investments included in solo-consolidation non-EEA incorporated
- 4 Surplus capital in parent firm balance sheet

Top 5 solo-consolidated subsidiaries ranked by book value of investment at the reporting date

| | | | | | | Capital |
|---|--------------------|---------------|----------------|-----------------|---------------|-------------------|
| | | | | | | requirements |
| | | | | | Book value of | arising from |
| | | Country of | Brief business | Main underlying | investment in | assets within the |
| | Name of subsidiary | incorporation | descriptor | assets | subsidiary | subsidiary |
| | A | В | С | D | E | F |
| 1 | | | | | | |
| 2 | | | | | | |
| 3 | | | | | | |
| 4 | | | | | | |
| 5 | | | | | | |



FSA016 continued

Top 5 solo-consolidated subsidiaries ranked by aggregate exposure of parent to subsidiary at the reporting date

| | | | | | | Exposure of | |
|---|--------------------|---------------|----------------|-----------------|--------------------|-------------------|-------------------|
| | | | | | | parent to | Capital |
| | | | | | | subsidiary with a | requirements |
| | | | | | Aggregate | residual maturity | arising from |
| | | Country of | Brief business | Main underlying | exposure of parent | of less than one | assets within the |
| | Name of subsidiary | incorporation | descriptor | assets | to subsidiary | year | subsidiary |
| 6 | A | В | С | D | E | F | G |
| 1 | | | | | | | |
| 2 | | | | | | | |
| 3 | | | | | | | |
| 4 | | | | | | | |
| 5 | | | | | | | |

Top 5 solo-consolidated subsidiaries ranked by net flow of funds from parent to subsidiary during the reporting period

| 7 | Name of subsidiary A | Country of incorporation B | Brief business descriptor C | Main underlying assets D | Net flow of funds from parent to subsidiary E |
|---|-------------------------|----------------------------------|-----------------------------------|--------------------------------|--|
| 1 | | | | | |
| 2 | | | | | |
| 3 | | | | | |
| 4 | | | | | |
| 5 | | | | | |

FSA017 Interest rate gap report

| | | А | В | С | D | E | F | G | н | J | к | L | м | N | Р | Q |
|----------|--|----------|----------|------------|-------------|-----------|-----------|-----------|-----------|-----------|-----------|-----------|-----------|------------|---------|-------------|
| 1 | Gap sensitivity to parallel shift of: | 2% | | | | | | | | | | | | | | |
| 1.00 | ata . | Totals | | 3-6 months | 6-12 months | 1-2 years | 2-3 years | 3-4 years | 4-5 years | 5-6 years | 6-7 years | 7-8 years | 8-9 years | 9-10 years | Over 10 | No specific |
| Ass | | | 3 months | | | 1 | | | | 1 | | | | 1 | years | re-pricing |
| 2 | Monetary balance sheet assets (non-optional) as per contractual re-pricing date | | | | | | | | | | | | | | | |
| 3 | Adjustments for actual expected re-pricing date | | | | | | | | | | | | | | | |
| 4 | > Pipeline products | | | | | | | | | | | | | | | |
| 5 | Monetary balance sheet assets with option features and with re-pricing maturity determined as per note 1 below | 1 | | | | | | | | | | | | | | |
| 6 | Adjustments for actual expected re-pricing date | | | | | | | | | | | | | | | |
| 7 | > Pipeline products | | | | | | | | | | | | | | | |
| 8 | Net Trading Book asset | | | | | | | | | | | | | | | |
| 9 | Non-monetary and other assets | | | | | | | | | | | | | | | |
| 10 | Asset sub-total | | | | | | | | | | | | | | | |
| | | | | | | | | | | | | | | | | |
| 11 | > Linear derivative contracts | | | | | | | | | | | | | | | |
| 12 | > Non-linear derivative contracts | | | | | | | | | | | | | | | |
| 13 | Asset totals | | | | | | | | | | | | | | | |
| | <u>pilities</u> | | | | | | | | | | | | | - | | |
| 14 | Monetary balance sheet liabilities (non-optional) as per contractual re-pricing date | | | | | | | | | | | | | | | |
| 15 | Adjustments for actual expected re-pricing date | | | | | | | | | | | | | | | |
| 16 | > Pipeline products | | | | | | | | | | | | | | | |
| 17 | Monetary balance sheet liabilities with option features and with re-pricing maturity determined as per note 1 below | | | | | | | | | | | | | | | |
| 18 | > Adjustments for actual expected re-pricing date | | | | | | | | | | | | | | | |
| 19 | > Pipeline products | | | | | | | | | | | | | | | |
| 20 | Net Trading Book Liability | | | | | | | | | | | | | | | |
| 21 | Non monetary and other liabilities | | | | | | | | | | | | | | | |
| 22 | Capital and Reserves | | | | | | | | | | | | | | | |
| 23 | > Adjustments for capital investment term assumptions | | | | | | | | | | | | | | | |
| 24 | Liabilities sub-total | | | | | | | | | | | | | | | |
| | | | · · · · | | | | | | | | | | | | | |
| 25 | > Linear derivative contracts | | | | | | | | | | | | | | | |
| 26 | Non-linear derivative contracts | | | | | | | | | | | | | | | |
| 27 | Liability totals | | | | | | | | | | | | | | | |
| | o sensitivity | | | | | | | | | | | | | | | |
| 28 | Net Gap | =0 | | | | | | | | | | | | | | |
| 29 | Gap limits (optional) | | | | | | | | | | | | | | | l |
| 30 | Cumulative gap | | | | | | | | | | | | | | | [|
| 31 | Reverse cumulative gap | | | | | | | | | | | | | | | L |
| 32 | Cumulative gap limits (optional) | | | | | | | | | | | | | | | [|
| 33 | Reverse cumulative gap limits (optional) | | | | | | | | | | | | | | | L |
| 34 | Period to reprice (mid-point, in years) | | 0.125 | 0.375 | 0.75 | 1.5 | 2.5 | 3.5 | 4.5 | 5.5 | 6.5 | 7.5 | 8.5 | 9.5 | 12.5 | - |
| 43 | Discount rate/rates (or forward yield curve) | | | | | | | | | | | | | | | ļ |
| 44 45 | Discount factors for central rate | | | | | | | | | | | | | | | |
| 45 46 | Discount factors for + shift Discount factors for - shift | | | | | | | | | | | | | | | |
| 47 | PV of net gap at central rate | | | | + | • | | | | • | | | • | • | | ı İ |
| 47 | PV of net gap at central rate PV of net gap with + shift | | | | | | | | | | | | | | | ŀ |
| 49 | PV of net gap with - shift | | | | | | | | | | | | 1 | | | l |
| 38 | NPV Sensitivity to + shift (as derived from above data) | <u> </u> | | | | | | | | | | | | | | - I |
| 39 | NPV Sensitivity to - shift (as derived from above data) | | | | | | | | | | | | | | | ľ |
| 40 | Alternative estimate of NPV sensitivity to + shift | | | | | | | | | | | | | | | Ī |
| 41 | Alternative estimate of NPV sensitivity to - shift | | | | | | | | | | | | | | | |
| 42 | NPV Sensitivity limits (optional) | | | | | | | | | | | | | | | Ī |
| | | | | | | | | | | | | | | | | |

Note An option that is IN the moneyor would be in the event of the parallel shift calculated in 45 or 46 or more should be assigned a maturity (i.e re-pricing) date equal to the expiry date of the contract. This affects data elements 12 and 26 (options). An option that is OUT of the money and would remain so in the event of the parallel shift calculated in 45 or 46 or more should be assigned to the 'overright to 3 month' maturity band. This affects data elements 12 and 26 (options). An option within these two bounds should have its re-pricing date determined by simple straight line interpolation - e.g. an option exactly at the money, would be assigned a notional maturity date halfway between overnight and the contract expiry date

UK integrated groups - large exposures

Exposures at the reporting date to the diverse blocks and residual block

1 [deleted]

- 2 List the Firm Reference Numbers of the members of the integrated group, and the allocation of CNCOM
- 3 Group capital resources under BIPRU 10.8.13R

| Α | |
|---|--|
| | |
| | |
| | |
| | |

| | | Wider integrated group | Gross | % of | Exposure | | | | Of which | | | | CNCOM |
|---|-------|------------------------------|----------|-----------|-------------|--------|-----------|---------|-----------|------------|-----------|-----------|-------|
| | no | diverse blocks, and residual | exposure | capital | after | | exposures | | Non-e | exempt exp | osures | | |
| | | block | | resources | credit risk | Amount | % of | Non- | % of | Trading | % of | Aggregate | |
| | | | | under | mitigation | | capital | trading | capital | book | capital | % | |
| | | | | BIPRU | | | resources | book | resources | | resources | | |
| | | | | 10.8.13R | | | | | | | | | |
| 4 | Α | В | С | D | E | F | G | н | J | K | L | М | Ν |
| | 1 | | | | | | | | | | | | |
| | | | | | | | | | | | | | |
| | n | | | | | | | | | | | | |
| | Total | | | | | | | | | | | | |

Α

Α

Index no

n

в

FRN

Total

С

CNCOM

FSA019 Pillar 2 information

Note: In this table numerical references correspond with those shown on the online submission form and are not presented here in strict numerical order

| | | | В |
|--------------|--|---------------------------------------|---------------------|
| | | | yes/no |
| 1 | Does GENPRU 1.2 apply to your firm? | ſ | |
| | | _ | |
| If so, pleas | f so, please answer <u>all</u> the following questions: | | 000s |
| 2 | How much capital do you consider adequate for the nature, scale an | | |
| | your firm's activities in line with its Internal Capital Adequacy Assess | ment Process | |
| | (ICAAP)? | | |
| | | - | |
| 3 | What is the actual amount of capital resource your firm holds at the a | accounting | |
| | reference date? | | |
| | | - | yes/no |
| 4 | Have you documented your ICAAP? | ſ | |
| | | - | dd/mm/yy |
| 5 | When did you last review the ICAAP? | l l l l l l l l l l l l l l l l l l l | |
| | | ve | s/no/not applicable |
| 6 | Have your external auditors audited your firm's financial statement in | | |
| | | | |
| | | L | |
| 7 | If so, has any audit opinion you received in the last year been qualified | ed in any | |
| | respect? | | |
| | | L | % |
| 8 | What is the ratio of dealing errors in relation to the total number of tra | ansactions your | |
| | firm has undertaken in the past 12 months? | - | |
| | | L | yes/no |
| 9 | Have you considered your firm's risk appetite when developing its IC | AAP? | , |
| | | - | |
| | In your ICAAP, have you considered the impact of an economic dow | nturn on: | |
| 10 | your firm's financial position? | | |
| 11 | your business plans? | | |
| | | | |
| | Is the firm exposed to the risks listed below? And if so, what | | |
| | amount of capital resource have you allocated to each of them? | yes/no | 000s |
| | | A | В |
| 12 | · market risk | | |
| 13 | · credit risk | | |
| 14 | · operational risk | | |
| 15 | · liquidity risk | | |
| 16 | · securitisation risk | | |
| 17 | · insurance risk | | |
| 18 | · pension obligation risk | | |
| 19 | · concentration risk | | |
| 20 | · residual risk | | |
| 21 | · business risk | | |
| 22 | · interest rate risk | | |
| 23 | · other (please specify) | | |
| | | | |
| FSA019 co | ontinued | | |

40 Have you calculated the cost of an oderly wind down of the firm's business?



| 41 | What length of time have you calculated it will take you to orderly wind down? | |
|----|---|--------|
| 42 | What is the gross cost to your firm of a wind down? | |
| 43 | What is the net cost to your firm of a wind down? | |
| 24 | Does your firm have any professional indemnity insurance cover? If so. | 000s |
| 25 | What is the limit of the indemnity in the aggregate? | 0000 |
| 26 | What is the largest single claim that can be made on the insurance cover? | |
| 44 | What is the policy excess amount for any single claim? | rating |
| 27 | What is the credit rating of the lead underwriter? | rating |
| | | yes/no |
| 28 | In your firm's ICAAP, do you take account of the results of stress tests? | |
| 29 | Does your firm deduct illiquid assets as set out in GENPRU 2.2.17R to 2.2.19R? | |
| 30 | Does your firm have sufficient liquidity to meet your liabilities as they fall due in the circumstances of an orderly wind-down? | |
| | | 000s |
| 31 | Report the amount of <i>illiquid assets</i> . | |
| 32 | Do you use credit risk mitigation techniques? | yes/no |
| 33 | If so, have you considered in your ICAAP the fact that those techniques may not fully work as anticipated? | |
| 34 | Have you securitised assets in the last 12 months? | |
| 35 | Do you use an internal model as described in BIPRU 7.10 to calculate regulatory market risk? | |
| 36 | If so, have you taken the results of the market risk stress tests in your ICAAP into account ? | |
| 37 | Report the result of a 200 basis point shock to interest rates on your firm's economic value. | 000s |
| 38 | Does the result of the above stress test exceed 20% of your capital resources? | yes/no |
| 39 | Would the valuation adjustments required under GENPRU 1.3.35G enable you to sell or hedge out your firm's positions within a short period without incurring material losses under normal market conditions? | |

FSA020 ELMIs balance sheet

FSA021 Income statement ELMIs

FSA022 ELMIs Capital requirements

FSA023 Foreign Exchange Risk (electronic money institutions)

FSA024 Large exposures (electronic money institutions)

[Deleted]



FSA025 Liquidity (electronic money institutions)

[Deleted]



FSA026 ELMI Questions

[Deleted]

FSA028 Non-EEA sub-grou

| Non-E | EA sub-group | |
|--|--|----------------------------------|
| 27 | Do you have a non-EEA sub-group which you are reporting on behalf of? | Yes/No |
| | If the answer to 27 above is 'No', then you do not have to complete any more but it still needs to be submitted. | of this data item, |
| 1 | Is your non-EEA sub-group reporting requirement satisfied by a UK consolidation group FSA003? | |
| | If the answer to 1 is 'Yes', you do not have to complete the rest of this data item. | |
| 2 | Is your non-EEA sub-group reporting requirement satisfied by a UK consolidation group FSA003? | |
| | | |
| If the a | answer to 2A was 'Yes' and you have completed 3A, you do not need to comp | lete the rest of this data item. |
| 4 | What is the currency of this report? | |
| Capita 5 6 7 8 9 10 11 | al adequacy Total tier one capital after deductions Total tier two capital after deductions Deductions from the totals of tier one and two Total tier one capital plus tier two capital after deductions Total tier three capital Deductions from total capital Total capital after deductions | A |
| 12 13 14 15 16 17 18 19 20 21 22 | Credit risk requirement under existing rules Market risk requirement under existing rules Other capital requirements under existing rules Total credit risk capital component Total operational risk capital requirement Reduction in operational risk capital requirement under BIPRU TP 12.8R Counterparty risk capital component Total market risk capital requirement Concentration risk capital component Fixed overheads requirement Capital requirement | |
| 23 24 | Capital resouces requirement arising from the operation of capital floors Surplus/Deficit of own funds | |
| Large 25 | exposures A Capital resources | |

Counterparty name (or group name) CNCOM Exposure no Exposures after risk mitigation techniques Exempt exposures Non-exempt exposures of which nonof which trading non exempt trading book, non-exempt book, non-exempt % of capital resources 26 в С F G D Е Α 1

Fixed Assets

- Intangible assets 1
- Tangible assets 2
- 3 Investments
- 4 Total fixed assets

Current assets

- 5 Stocks and Investments
- Trade debtors Due within 90 days 6
- 7 Due after 90 days
- 8 Non-trade debtors
- 9 Sundry debtors
- 10 Loans & other assets
- Cash at bank and in hand 11 Segregated
- 12 Non segregated 13
 - Total current assets

Current liabilities

- 14 Creditors
- 15 Sundry creditors
- 16 Accruals
- 17 Bank loans and overdrafts segregated due within 1 year
- 18 Bank loans and overdrafts non segregated due within 1 year
- Short term subordinated loan due within 1 year 19
- 20 Long term subordinated loan due within 1 year
- Total current liabilities 55
- 21 Net current assets (liabilities)

Long term liabilities

22 Creditors

- Bank loans and overdrafts segregated due after 1 year 23
- Bank loans and overdrafts non segregated due after 1 year 24
- Short term subordinated loan due after 1 year 25
- 26 Long term subordinated loan due after 1 year
- 27 Total long term liabilities

28 Total assets less total liabilities

For incorporated entities only Capital

Fixed term Non fixed term Fixed term Non fixed term

Unverified non trading book

| 29 | Ordinary | share |
|----|----------|-------|

| Ordinary shares |
|----------------------------------|
| Non cumulative preference shares |

| 31 | | |
|----|------------------------------|--|
| 32 | Cumulative preference shares | |
| 33 | | |

- 34 Total cumulative preference shares
- 35 Share premium account
- 36 Other reserves
- 37 Revaluation reserve
- 38 Retained earnings
- 39 Profit / (loss) current year Externally verified Unverified trading book
- 40 41

30

42 Total capital

Off Balance Sheet items

43

| Α | В | С |
|---------|--------------------------------|-------|
| Item no | Type of off balance sheet item | Value |
| 1 | | |
| | | |
| n | | |

| Α | | |
|---|--|--|
| | | |
| | | |
| | | |
| | | |



| | | | | Α |
|----|------------------------------|-------------|--------------------------------|-------|
| | Capital <u>For Partner</u> | ships or so | ble traders only | |
| 44 | Capital account | | | |
| 45 | Retained earnings | | | |
| 46 | Current account current year | | Externally verified | |
| 47 | | | Unverified trading book | |
| 48 | | | Unverified non trading book | |
| 49 | Total capital | | | |
| | | | | |
| | Off Balance Sheet items | | | |
| | | Α | В | С |
| 50 | | Item no | Type of off balance sheet item | Value |
| | | 1 | | |
| | | | | |
| | | n | | |
| | | | | |

CapitalFor LLPs onlyPartners Cash Capital AccountsPartners current accounts

- 51
- 52
- 53 Total Partners Capital

Off Balance Sheet items

54

| Α | В | С |
|---------|--------------------------------|-------|
| Item no | Type of off balance sheet item | Value |
| 1 | | |
| | | |
| n | | |

FSA030 Income Statement

Dealing Profit /(Loss)

- 1 Dealing profits or (loss) trading
- 2 Dealing profit or (loss) long term investments
- 3 Charges on sales / redemptions of regulated products
- 4 Total dealing profit or (loss)

Revenue

- 5 Gross Commission and brokerage
- 6 Performance fees
- 7 Investment management fees
- 8 Investment advisory fees
- 9 Corporate Finance
- 10 UCITS management fees
- 11 Interest and dividends receivable
- 12 Other revenue
- 13 Foreign exchange gains
- 14 Total revenue

Expenditure

- 15 Commissions and fees
- 16 Staff costs salary
- 17 Staff costs bonus
- 18 Foreign exchange losses
- 19 Accomodation
- 20 Interest expense
- 21 Other expenditure
- 22 Total expenditure

Following section for incorporated entities only

- 23 Profit or (loss) on ordinary activities before taxation
- 24 Taxation
- 25 Profit or (loss) after taxation
- 26 Appropriations
- 27 Retained profit or (loss) for the period

Following section for partnerships (including LLPs) and sole traders

- 28 Operating Profit or (loss)
- 29 Investment Income
- 30 Interest receivable
- 31 Profit or (loss) attributable to partners.

| Α | |
|---|--|
| | |
| | |
| | |
| | |

| l |
|---|
| |
| |
| |
| |
| |
| |
| |

| ĺ | |
|---|--|
| | |

FSA031

Capital Adequacy (for exempt CAD firms subject to IPRU(INV) Chapter 9)

Regulatory Capital

Part 1 (To be completed by all firms)

- 1 Ordinary share capital which is fully paid
- 5 Perpetual non-cumulative preference share capital which is fully paid
- 3 Share premium account
- 4 Reserves excluding revaluation reserves
- 36 Audited retained earnings
- 37 Externally verified interim net profits
- 38 Partners' capital
- 2 Eligible LLP Members' Capital (in accordance with IPRU(INV) Annex A)
- 39 Sole trader capital
- 17 Initial capital

Part 2 (To be completed by those firms whose own funds requirement is calculated in accordance with IPRU(INV) 9.2.9R)

- 40 Initial capital
- 6 Less: Investment in own shares at book value
- 7 Intangible assets
- 8 Material current year losses
- 10 Tier 1 Capital

Tier 2

- 11 Revaluation reserves
- 12 Fixed term cumulative preference share capital
- 13 Long term subordinated loans
- 14 Perpetual cumulative preference share capital and qualifying capital instruments
- 15 Qualifying arrangements
- 9 Less Material holdings in credit and financial institutions and material insurance holdings
- 16 Own Funds

Part 3 (To be completed by those firms whose own funds requirement is calculated in accordance with IPRU(INV) 9.5)

41 Initial capital

- 18 Less: Investments in own shares at book value
- 19 Intangible assets
- 20 Material current year losses
- 22 Perpetual cumulative preference shares
- 23 Fixed term capital preference shares
- 24 Perpetual long term subordinated loans
- 25 Long term subordinated loan
- 26 Revaluation reserve
- 27 Less the sum of material holdings in credit and financial institutions and material insurance holdings
- 28 Own Funds









| 29 | | (Regulatory capital test t ou meet your regulatory c | o be completed by all firms apital requirement? |) | | | | | | | | |
|----------------------|-----------------------|--|--|-------------------|------------------|------------------------------------|----------------|----------------|----------------|------------------|------------------------------|------------------|
| 30 31 42 32 | Own Fund Other own | n funds requirement (if ap n funds requirement | vays be a minimum of £5k (plicable) | even if PII/ com | bo indicated) | | | | | | | |
| 33 34 | Does you | onal Indemnity Insurance Ir firm hold a Comparable Ir firm conduct insurance r | Guarantee in lieu of PII or i nediation activities? | is it otherwise e | exempt from PII? | | | | | Yes/No Yes/No | | |
| 35 | | Α | В | С | D | L | E | F | G | н | J | К |
| | | PII Basic information | | | | | | | | | PII detailed informa | ation |
| | | | | | | | Limit of inder | nnity required | Limit of inder | nnity received | | |
| | PII policy | Annualised premium | Insurer (from list) | Start date | Renewal date | Currency of indemnity limits | Single | Aggregate | Single | Aggregate | Business line (from list) | Policy excess |
| | 1 | | | | | | | | | | | |
| | 2 | 2 | | | | | | | | | | |
| | 3 | 3 | | | | | | | | | | |
| | 4 | | | | | | | | | | | |
| | 5 | 5 | | | | | | | | | | |
| | 6 | | | | | | | | | | | |
| | 7 | , | | | | | | | | | | |
| | , 8 | 2 | | | | | | | | | | |
| | 0 | <u></u> | | | | | | | | | | |
| | | | | | | | | | | | | |

FSA032

Capital Adequacy (for exempt CAD firms subject to IPRU(INV) Chapter 13)

| | Regulatory Capital | А |
|----|--|---|
| | Own Funds | |
| 1 | Ordinary share capital which is fully paid | |
| 5 | Perpetual non-cumulative preference share capital which is fully paid | |
| 3 | Share premium account | |
| 4 | Reserves (excluding revaluation reserves) | |
| 45 | Audited retained earnings | |
| 46 | Externally verified interim net profits | |
| 47 | Partners' capital | |
| 2 | Eligible LLP Members' Capital (in accordance with the provisions of IPRU(INV) Annex A) | |
| 48 | Sole trader capital | |
| 8 | Less: Investments in own shares at book value | |
| 9 | Intangible assets | |
| 10 | Material current year losses | |
| 12 | Excess of current year's drawings over current year profits | |
| 13 | Revaluation Reserves | |
| 14 | Perpetual cumulative preference share capital and debt capital | |
| 15 | Long-Term subordinated loans (in accordance with IPRU(INV) 13.5.5.AR) | |
| 16 | Fixed term preference share capital (if not redeemable by shareholders within 5 years) | |
| 11 | Less: Material holdings in credit and financial institutions and material insurance holdings | |
| 17 | Own Funds | |
| | Adjusted net current assets | |
| 18 | Net current assets (from balance sheet) | |
| 19 | Less: Long term assets adjustment | |
| 20 | Connected persons adjustment | |
| 21 | Investments adjustment | |
| 22 | Adjusted Net Current assets | |
| | Regulatory capital test | |
| 23 | How do you meet your regulatory capital requirement? | |
| 20 | | |
| 24 | Capital requirement | |
| 24 | Own funds requirement (will always be a minimum of £10k even if PII / combination indicated) | |
| 25 | Additional own funds requirement for PII (if applicable) | |
| 26 | Other appropriate regulator capital / own funds requirements (if applicable) Own Funds | |
| 27 | | |
| 28 | Surplus / (deficit) | |

Adjusted net current assets

- Adjusted net current assets requirement (if applicable)
 Adjusted net current assets (if applicable)
- 31 Surplus / (deficit) (if applicable)

| 49 32 34 35 36 37 | Does your If not, does Does your Has your f If your poli date here. | firm conduct in: irm renewed its | a Comparable surance media PII cover since | tion activities? e the last repor | ting date? | · | m the requiremer (i.e. a retroactive | | n insert the | Yes / No Yes / No Yes / No Yes/ No Yes/ No | | | |
|----------------------------------|--|-------------------------------------|--|--------------------------------------|------------|---------------------------|---|-----------|--------------|--|------------------|--------------|------------|
| 38 | | Α | в | С | D | М | E | F | G | н | J | К | L |
| | | PII Basic inform | nation | | | | | | | | PII detailed inf | ormation | |
| | | | | | | - | Limit of indem | | | mnity received | | | |
| | PII policy | Annualised | Insurer | Start date | Renewal | Currency | Single | Aggregate | Single | Aggregate | Business line | Policy exces | |
| | | premium | (from list) | | date | of indemnity limits | | | | | | | exclusions |
| | 1 | | | | | | | | | | | | |
| | 2 | | | | | | | | | | | | |
| | 3 | | | | | | | | | | | | |
| | 4 | | | | | | | | | | | | |
| | 5 6 | | | - | | | | + | | - | | - | |
| | 7 | | | | | | | | | | | | |
| | 8 | | | | | | | | | | | | |
| | 9 | | | | | | | | | | | | |
| | 10 | | | | | | | | | | | | |
| | | | | | | | | | | Α | | | |

Annual income as stated on the most recent proposal form Amount of additional capital required for increased excess(es) (Where applicable, total amount for all PII policies) 40

Total amount of additional own funds required for policy exclusion(s) Total of additional own funds required 41

42 43

Total of readily realisable own funds

44 Excess / (deficit) of readily realisable own funds

FSA033 Capital Adequacy (for firms subject to IPRU(INV) Chapter 3)

| 1 2 | Regulatory Capital <i>Tangible net worth</i> Capital Less: Intangible assets | A | B |
|---|--|-----|---|
| 3 4 5 6 | Eligible Capital Substitutes Approved subordinated loans Approved bank bonds Approved undertakings Financial resources | | |
| 7 8 9 10 11 12 13 14 | Primary requirement Base requirement Liquidity adjustment: Non-trade de Prepayment Total liquidity adjustment Charged assets Contingent liabilities Deficiencies in subsidiaries Primary requirement | | |
| 15 16 17 18 19 20 | Regulatory capital test Primary Requirement Position Risk Requirement Counterparty Risk Requirement Total Financial Resources Requireme Financial Resources Excess / (Deficit) | ent | |

FSA034

Capital adequacy (for firms subject to IPRU(INV) Chapter 5 not subject to the exemption in IPRU(INV) 5.2.3(2)R

| | Regulatory capital | _ | _ |
|---------|--|---|---|
| 4 | Tier 1 Deid von aleren ansitel (ausludian ansfarman aleren) | Α | В |
| 1 | Paid up share capital (excluding preference shares) | | |
| 35 2 | Eligible LLP member's capital Share premium account | | |
| 2 | Reserves | | |
| 3 4 | Non-cumulative preference shares | | |
| 4 5 | Less: Investment in own shares | | |
| 6 | Intangible assets | | |
| 7 | Material current year losses | | |
| 8 | Material holdings in credit and financial institutions | | |
| 36 | Excess LLP member's drawings | | |
| 9 | Total deductions | | |
| 10 | Tier 1 Capital | | |
| 10 | | | |
| | Tier 2 | | |
| 11 | Revaluation reserves | | |
| 12 | Fixed term cumulative preference share capital | | |
| 13 | Long term subordinated loans | | |
| 14 | Other cumulative preference share capital and debt capital | | |
| 15 | Qualifying arrangements | | |
| 16 | Own Funds | | |
| | | | |
| | Tier 3 | | |
| 17 | Net trading book profits | | |
| 18 | Short term Qualifying Subordinated Loans and excess Tier 2 capital | | |
| 19 | Less: Illiquid assets | | |
| 20 | Qualifying property | | |
| 21 | Liquid capital | | |
| | | | |
| | Pagulatory conital test | | |
| | Regulatory capital test Liquid capital test | | |
| 22 | Liquid Capital | | |
| 22 | Capital Requirement: | | |
| 23 | Expenditure Based Requirement | | |
| 24 | Position Risk Requirement | | |
| 25 | Counterparty Risk Requirement | | |
| 26 | Foreign Exchange Risk Requirement | | |
| 27 | Other Assets Requirement | | |
| 28 | Total capital requirement | | |
| 29 | Surplus / Deficit of Liquid Capital | | |
| | | | |
| | Annual Expenditure Based Requirement | | · |
| 30 | Total Expenditure | | |
| 31 | Audited Expenditure (less deductables) | | |
| | | | |

- Annual audited expenditure Expenditure based requirement 32
- 33 34 Fraction indicator

FSA035

Capital adequacy (for firms subject to IPRU(INV) Chapter 5 subject to the exemption in 5.2.3(2)R)

| | Regulatory capital | А | в |
|----|--|--------|---|
| 1 | Paid up share capital (excluding preference shares) | 8 | |
| 21 | Eligible LLP member's capital | | |
| 2 | Share premium account | | |
| 3 | Reserves | | |
| 4 | Non-cumulative preference shares | | |
| 5 | Less: Investment in own shares | | |
| 6 | Intangible assets | | |
| 7 | Material current year losses | | |
| 8 | Material culture year losses Material holdings in credit and financial instit | utions | |
| 22 | Excess LLP member's drawings | | |
| 9 | Total deductions | | |
| 10 | Tier 1 Capital | | |
| 10 | | | |
| | Tier 2 | | |
| 11 | Revaluation reserves | | |
| 12 | Fixed term cumulative preference share capital | | |
| 13 | Long term subordinated loans | | |
| 14 | Other cumulative preference share capital and debt ca | pital | |
| 15 | Qualifying arrangements | | |
| 16 | Own Funds | | |
| | | | |
| | Regulatory capital test | | |
| | Own Funds test | | |
| 17 | Own Funds | | |
| | Own Funds Requirement: either: | | |
| 18 | £5 or | | |
| 19 | £4,000 | | |
| 20 | Surplus / Deficit of Own Funds | | |
| | | | |

FSA037 Deleted

FSA038 Volumes and Type of Business

Total Value of Funds Under Management

- 1 Total funds under management (000s)
- 5 Of which drawn down capital (000s)

Α

Number and Type of Customer

- 3 Do you conduct designated investment business with or for retail clients?
- 4 What is the current approximate percentage of your clients that are retail clients?

| Yes / No | |
|----------|--|
| | |



drop down Below 25% 25% to under 50% 50% to under 75% 75% and over

FSA039 Client Money and Client Assets

| А | |
|--------|--|
| | |
| | |
| Yes/No | |

- 1 Has your firm held Client Money or Client Assets in this reporting period?
- 2 Does the firm undertake stock lending activities using clients' custody assets?

FSA040

CFTC DATA: Specialist data for firms subject to CFTC part 30 exemption order

Omnibus letter of Credit


- 1 Balance per previous reporting date
- 2 Addition
- 3 Termination / cancellation
- 4 Current balance


Secured amount

- 5 Deficit open trade equity at LME
- 6 House losses at LCH
- 7 Deficit open trade equity of non-LME customers at LCH
- 8 LME forward profit
- 9 Total
- 10 Excess / (deficiency)
- 11 Number of occasions when the omnibus letter of credit was deficient
- 12 Total excess / (deficiency) for individual letter of credit

| _ | Α | В | С | D |
|---|----------------|---------------------------|-----------------------|----------------|
| | Secured amount | Value of letter of credit | Excess / (deficiency) | Date rectified |
| 1 | | | | |
| | | | | |
| n | | | | |
| - | | Total | | |

13 Number of occasions when any one individual letter of credit was deficient





| _ |
|---|
| |
| |
| |

Α

_

FSA041 Asset Managers that use Hedge Fund Techniques Report

[deleted]

FSA042 UCITS

| | | A |
|---|--|----------|
| 1 | Do you operate one or more UK authorised UCITS schemes? | Yes / No |
| 2 | If Yes to 1A, do you use derivatives in the scheme(s)? | Yes / No |
| 3 | If Yes to 2A, are you using derivatives for investment purposes in your UK authorised UCITs schemes? | Yes/No |

FSA043 Key data (for exempt CAD firms)

[deleted]

FSA044 Analysis of assets and deposits by maturity band

[deleted]

FSA045 IRB portfolio risk

| | Central Gov | ernment and Cei | ntral Banks - cre | Α | _ | | | | |
|----|----------------|---------------------|---------------------|------------------|----------|-------------|---------|----------|------|
| 1 | | ou have no expos | | | | | | | |
| 2 | | ate whether your F | | • | | | | | |
| 3 | | r of days in the de | efinition of Defaul | t | | | | | |
| 4 | | · · · | Gross | Exposure at | Maturity | Probability | Loss | Expected | RWEA |
| | Lower PD | Upper PD | exposure value | default estimate | | of default | Given | Loss | |
| | bound | bound | | | | | Default | | |
| | | | A | В | С | D | E | F | G |
| | Above % | Up to % | 000s | 000s | days | % | % | 000s | 000s |
| | 1 0.000% | | | | | | | | |
| | 2 | | | | | | | | |
| | 3 | | | | | | | | |
| | 4 | | | | | | | | |
| | 5 | | | | | | | | |
| | 6 | | | | | | | | |
| | 7 | | | | | | | | |
| | | | | | | | | | |
| | n | | | | | | | | |
| 5 | In default | | | | | | | | |
| 6 | Total | | | | | | | | |
| | | | | | | | | | |
| | Institutions - | - credit risk | | | Α | _ | | | |
| 7 | | ou have no expos | | | | | | | |
| 8 | Please indica | ate whether your F | PDs are PiT or T | TC or Hybrid PiT | | | | | |
| 9 | Enter numbe | r of days in the de | efinition of Defaul | t | | | | | |
| 10 | | at reporting date | Gross | Exposure at | Maturity | Probability | Loss | Expected | RWEA |
| | Lower PD | Upper PD | exposure value | default estimate | | of default | Given | Loss | |
| | bound | bound | | | | | Default | | |
| | | | A | В | С | D | E | F | G |
| | Above % | Up to % | 000s | 000s | days | % | % | 000s | 000s |
| | 1 0.000% | | | | | | | | |
| | 2 | | | | | | | | |
| | 3 | | | | | | | | |
| | | | | | | | | | |

| 4 | | | | | |
|---|------------|--|--|--|--|
| 5 | | | | | |
| 6 | | | | | |
| 7 | | | | | |
| | | | | | |
| n | | | | | |
| | In default | | | | |
| | Total | | | | |

| | Corporates | - credit risk | | | Α | _ | | | |
|----|----------------|---------------------|--------------------|------------------|----------|-------------|---------|----------|------|
| 13 | Tick here if y | ou have no expos | ures in these as | set classes | |] | | | |
| 14 | Please indica | ate whether your F | PDs are PiT or T | FC or Hybrid PiT | | | | | |
| 15 | Enter numbe | r of days in the de | finition of Defaul | t | | | | | |
| 16 | PD range a | at reporting date | Gross | Exposure at | Maturity | Probability | Loss | Expected | RWEA |
| | Lower PD | Upper PD | exposure value | default estimate | _ | of default | Given | Loss | |
| | bound | bound | | | | | Default | | |
| | | | А | В | С | D | E | F | G |
| | Above % | Up to % | 000s | 000s | days | % | % | 000s | 000s |
| | 1 0.000% | | | | | | | | |
| | 2 | | | | | | | | |
| | 3 | | | | | | | | |
| | 4 | | | | | | | | |
| | 5 | | | | | | | | |
| | 6 | | | | | | | | |
| | 7 | | | | | | | | |
| | | | | | | | | | |
| | n | | | | | | | | |
| 17 | In default | | | | | | | | |
| 18 | Total | | | | | | | | |

Retail Mortgages

Tick here if you have no exposures in these asset classes Please indicate whether your PDs are PiT or TTC or Hybrid PiT

Enter number of days in the definition of Default



| | at reporting date | Gross | Exposure at | Maturity | Probability | | Expected | RV |
|--|--|---|---|---------------|---------------------------|-----------------------|------------------|----|
| Lower PD | Upper PD | exposure value | default estimate | | of default | Given | Loss | |
| bound | bound | | | | | Default | | |
| | | A | В | С | D | E | F | |
| Above % | Up to % | 000s | 000s | days | % | % | 000s | |
| 0.000% | Ď | | | | | | | |
| | | | | | | | | |
| | | | | | | | | |
| | | | | | | | | |
| | | | | | | | | |
| | | | | | | | | |
| | | | | | | | | |
| | | | | | | | | |
| | | | | | | | | T |
| In default | | | | | | | | |
| Total | | | | | | | | |
| Please indica | ate whether your | sures in these as PDs are PiT or T | TC or Hybrid PiT | A |] | | | |
| Tick here if y Please indica | ate whether your | PDs are PiT or T | TC or Hybrid PiT | A | | | | |
| Tick here if y Please indica Enter numbe | ate whether your | PDs are PiT or T efinition of Defaul | TC or Hybrid PiT | A Maturity | Probability | Loss | Expected | R |
| Tick here if y Please indica Enter numbe | ate whether your er of days in the d at reporting date | PDs are PiT or T efinition of Defaul Gross | IC or Hybrid PiT t Exposure at | | | | | R |
| Tick here if y Please indica Enter numbe PD range a | ate whether your er of days in the d | PDs are PiT or T efinition of Defaul Gross | ГС or Hybrid PiT t | | Probability of default | Given | Expected Loss | R |
| Tick here if y Please indica Enter numbe PD range a Lower PD | ate whether your er of days in the d at reporting date Upper PD | PDs are PiT or T efinition of Defaul Gross | IC or Hybrid PiT t Exposure at | | | | | R |
| Tick here if y Please indica Enter numbe PD range a Lower PD | ate whether your er of days in the d at reporting date Upper PD bound | PDs are PiT or T efinition of Defaul Gross exposure value | IC or Hybrid PiT t Exposure at default estimate | Maturity | of default | Given Default | Loss | R |
| Tick here if y Please indica Enter numbe PD range a Lower PD bound | ate whether your er of days in the d at reporting date Upper PD bound Up to % | PDs are PiT or T efinition of Defaul Gross exposure value A | TC or Hybrid PiT t Exposure at default estimate B | Maturity | of default | Given Default E | Loss F | R |
| Tick here if y Please indica Enter numbe PD range a Lower PD bound Above % | ate whether your er of days in the d at reporting date Upper PD bound Up to % | PDs are PiT or T efinition of Defaul Gross exposure value A | TC or Hybrid PiT t Exposure at default estimate B | Maturity | of default | Given Default E | Loss F | R |
| Tick here if y Please indica Enter numbe PD range a Lower PD bound Above % | ate whether your er of days in the d at reporting date Upper PD bound Up to % | PDs are PiT or T efinition of Defaul Gross exposure value A | TC or Hybrid PiT t Exposure at default estimate B | Maturity | of default | Given Default E | Loss F | R |
| Tick here if y Please indica Enter numbe PD range a Lower PD bound Above % | ate whether your er of days in the d at reporting date Upper PD bound Up to % | PDs are PiT or T efinition of Defaul Gross exposure value A | TC or Hybrid PiT t Exposure at default estimate B | Maturity | of default | Given Default E | Loss F | R |
| Tick here if y Please indica Enter numbe PD range a Lower PD bound Above % | ate whether your er of days in the d at reporting date Upper PD bound Up to % | PDs are PiT or T efinition of Defaul Gross exposure value A | TC or Hybrid PiT t Exposure at default estimate B | Maturity | of default | Given Default E | Loss F | R |
| Tick here if y Please indica Enter numbe PD range a Lower PD bound Above % | ate whether your er of days in the d at reporting date Upper PD bound Up to % | PDs are PiT or T efinition of Defaul Gross exposure value A | TC or Hybrid PiT t Exposure at default estimate B | Maturity | of default | Given Default E | Loss F | R |
| Tick here if y Please indica Enter numbe PD range a Lower PD bound Above % | ate whether your er of days in the d at reporting date Upper PD bound Up to % | PDs are PiT or T efinition of Defaul Gross exposure value A | TC or Hybrid PiT t Exposure at default estimate B | Maturity | of default | Given Default E | Loss F | R |
| Tick here if y Please indica Enter numbe PD range a Lower PD bound Above % | ate whether your er of days in the d at reporting date Upper PD bound Up to % | PDs are PiT or T efinition of Defaul Gross exposure value A | TC or Hybrid PiT t Exposure at default estimate B | Maturity | of default | Given Default E | Loss F | R |
| Tick here if y Please indica Enter numbe PD range a Lower PD bound Above % | ate whether your er of days in the d at reporting date Upper PD bound Up to % | PDs are PiT or T efinition of Defaul Gross exposure value A | TC or Hybrid PiT t Exposure at default estimate B | Maturity | of default | Given Default E | Loss F | R |

24

| 30 | Total | | | | |
|----|-------|--|--|--|--|
| | | | | | |

| | Other retail | | | | Α | | | | |
|----|-----------------|-------------------|---------------------|------------------|---------------------------------------|-------------|---------|----------|------|
| 31 | Tick here if yo | ou have no expos | ures in these ass | set classes | |] | | | |
| 32 | Please indica | te whether your F | PDs are PiT or TT | C or Hybrid PiT | | 1 | | | |
| 33 | Enter number | of days in the de | efinition of Defaul | t | | 1 | | | |
| 34 | PD range a | t reporting date | Gross | Exposure at | Maturity | Probability | Loss | Expected | RWEA |
| | Lower PD | Upper PD | | default estimate | | of default | Given | Loss | |
| | bound | bound | | | | | Default | | |
| | | | А | В | С | D | E | F | G |
| | Above % | Up to % | 000s | 000s | days | % | % | 000s | 000s |
| | 1 0.000% | | | | , , , , , , , , , , , , , , , , , , , | | | | |
| 2 | 2 | | | | | | | | |
| : | 3 | | | | | | | | |
| 4 | 4 | | | | | | | | |
| : | 5 | | | | | | | | |
| (| 6 | | | | | | | | |
| - | 7 | | | | | | | | |
| | | | | | | | | | |
| r | n | | | | | | | | |
| 35 | In default | | | | | | | | |
| 36 | Total | | | | | | | | |

| 2 | 6 |
|---|---|
| J | υ |

| SME retail | | | | Α | | | | |
|----------------|--------------------|---------------------|------------------|----------|-------------|---------|----------|-----|
| Tick here if y | ou have no expos | sures in these ass | set classes | |] | | | |
| Please indica | ate whether your | PDs are PiT or TT | | | | | | |
| Enter numbe | r of days in the d | efinition of Defaul | t | | | | | |
| PD range a | at reporting date | Gross | Exposure at | Maturity | Probability | Loss | Expected | RWE |
| Lower PD | Upper PD | exposure value | default estimate | | of default | Given | Loss | |
| bound | bound | | | | | Default | | |
| | | А | В | С | D | E | F | (|
| Above % | Up to % | 000s | 000s | days | % | % | 000s | 00 |
| 0.000% | | | | | | | | |
| | | | | | | | | |

| 3 | | | | | | | | | |
|----------------|--------------|-------------------|------------------|-------------------|----------|-------------|---------|----------|---------|
| | | | | | | | | | |
| 4 | | | | | | | | | |
| 5 | | | | | | | | | |
| 6 | j | | | | | | | | |
| 7 | | | | | | | | | |
| | | | | | | | | | |
| n | | | | | | | | | |
| 41 | In default | | | | | | | | |
| 42 | Total | | | | | | | | |
| | | | | | | | | | · |
| | Central Gove | ernment and Cer | ntral Banks - co | unterparty credit | Α | | | | |
| 43 | | ou have no expos | | | |) | | | |
| 44 | | te whether your F | | | | | | | |
| | | | | | | | | | |
| 45 | | of days in the de | | | | | | | <u></u> |
| 46 | | | Gross | Exposure at | Maturity | Probability | | Expected | RWEA |
| | | Upper PD | exposure value | default estimate | | of default | | Loss | |
| | bound | bound | | | | | Default | | |
| | | | А | В | С | D | E | F | G |
| | Above % | Up to % | 000s | 000s | days | % | % | 000s | 000s |
| 1 | 0.000% | | | | | | | | |
| 2 | 2 | | | | | | | | |
| 3 | 3 | | | | | | | | |
| 4 | | | | | | | | | |
| 5 | 5 | | | | | | | | |
| 6 | 6 | | | | | | | | |
| 7 | | | | | | | | | |
| | | | | | | | | | |
| n | | | | | | | | 1 | |
| 47 | In default | | | | | | | | |
| 48 | Total | | | | | | | | |
| - 0 | iolai | | | | | | | | |

Institutions - counterparty credit risk

- 49 Tick here if you have no exposures in these asset classes
- 50 Please indicate whether your PDs are PiT or TTC or Hybrid PiT
- 51 Enter number of days in the definition of Default



| PD range a | t reporting date | Gross | Exposure at | Maturity | Probability | Loss | Expected | RWEA |
|------------|------------------|----------------|------------------|----------|-------------|---------|----------|------|
| Lower PD | Upper PD | exposure value | default estimate | | of default | Given | Loss | |
| bound | bound | | | | | Default | | |
| | | А | В | С | D | E | F | G |
| Above % | Up to % | 000s | 000s | days | % | % | 000s | 000s |
| 0.000% | | | | | | | | |
| | | | | | | | | |
| | | | | | | | | |
| | | | | | | | | |
| | | | | | | | | |
| | | | | | | | | |
| | | | | | | | | |
| | | | | | | | | |
| | | | | | | | | |
| In default | | | | | | | | |
| Total | | | | | | | | |

| Tick here if vo | ou have no expo | sures in these as | set classes | | | | | |
|-----------------|------------------|---------------------|------------------|-------------|------------|----------|------|---|
| | | PDs are PiT or T | | | 1 | | | |
| | | efinition of Defaul | | | 1 | | | |
| PD range a | t reporting date | Exposure at | Maturity | Probability | Loss | Expected | RW | |
| Lower PD | Upper PD | exposure value | default estimate | | of default | Given | Loss | |
| bound | bound | | | | | Default | | |
| | | А | В | С | D | E | F | |
| Above % | Up to % | 000s | 000s | days | % | % | 000s | (|
| 1 0.000% | · | | | | | | | |
| 2 | | | | | | | | |
| 3 | | | | | | | | |
| 4 | | | | | | | | |
| 5 | | | | | | | | |
| 6 | | | | | | | | |
| 7 | | | | | | | | T |
| | | | | | | | | |

| 59 | In default | | | | |
|----|------------|--|--|--|--|
| 60 | Total | | | | |

FSA046 Securitisation: Non-Trading Book

General

| | | Α |
|----|--|---|
| 1 | Location of the most recent Pillar 3 disclosures for securitisation (BIPRU 11.5.17R) | [|
| 2 | Additional capital requirement for significant risk transfer (BIPRU 9.3.1R) | [|
| 21 | Additional capital requirements (BIPRU 9.3.21G and BIPRU 9.15.17G) | [|
| 22 | Reduction in RWAs according to BIPRU 9.10.4R and BIPRU 9.10.6R | |
| | | |

Transaction level information - Where the firm is an originator or sponsor

| | А | в | с | D | Е | F | G | н | I. | J | ĸ | L | м | N | 0 | Р |
|---|----------------|-------------|--------------------------|------------------------|------------------------------------|-----------------------------|-----------------------------|-------------------------------|--|--|--|--|---|--|--|---|
| 3 | Programme Name | Asset Class | Originator's Interest | Investors' Interest | Location of Investor Reports | Assets appear on FSA001? | BIPRU 9.3.1R applied? | Conversion Factor applied? | Exposure value before securitisation | Capital requirement before securitisation | Exposure value after securitisation | Exposure value deducted from capital resources | Capital requirement after securitisation before cap | Capital requirement after securitisation after cap | Retention of net economic interest (% to 2DP) | Method of retention of net economic interest |
| 1 | | | | | | | | | | | | | | | | |
| | | | | | | | | | | | | | | | | |
| n | | | | | | | | | | | | | | | | |

Risk positions - standardised exposures

| | | | Α | в | С | D | E | F | G | н |
|----|--------------------------|------------------|------|------|------|---|------------------------------|-------------------------------|---|---|
| | | | CQS1 | CQS2 | CQS3 | CQS4 (only for credit assessments other than short- term credit assessments) | All other credit assessments | Deductions from capital | Concentration ratio (Exposure value) | Concentration ratio (Capital requirement) |
| 31 | Originator | Securitisation | | | | | | | | |
| 32 | onginator | Resecuritisation | | | | | | | | |
| 33 | Sponsor | Securitisation | | | | | | | | |
| 34 | 55 | Resecuritisation | | | | | | | | |
| 35 | Counterparty credit risk | Securitisation | | | | | | | | |
| 36 | obuild party or our hold | Resecuritisation | | | | | | | | |
| 37 | All other exposures | Securitisation | | | | | | | | |
| 38 | | Resecuritisation | | | | | | | | |

Risk positions - IRB exposures

| | Risk positions - IRB exposures | | | В | с | D | E | F | G | н | 1 | J | к | L | м | N | P | 0 |
|----|--------------------------------|---|---|----------|------|------|---------|------|------|---------|------|------|-------|-------|---------------------------------|-----------------------------|---|--------------|
| | | | | CQS 1 | CQS2 | | CQS4 | | | CQS7 | CQS8 | 0000 | 00040 | | Below CQS11 | Supervisory | Supervisory formula | Deductions |
| | | | | ST CQS 1 | CQS2 | CQS3 | ST CQS2 | CQS5 | CQS6 | ST CQS3 | CQS8 | CQS9 | CQS10 | CQS11 | All other credit assessments | formula (Exposure Value) | (Exposure Value) (Capital Requirement) | from capital |
| 8 | | | A | | | | | | | | | | | | | | | |
| 9 | | | В | | | | | | | | | | | | | | | |
| 10 | Originator | | с | | | | | | | | | | | | | | | |
| 23 | | D | | | | | | | | | | | | | | | | |
| 24 | | | E | | | | | | | | | | | | | | | |
| 11 | | | A | | | | | | | | | | | | | | | |
| 12 | Sponsor | | В | | | | | | | | | | | | | | | |
| 13 | | | С | | | | | | | | | | | | | | | |
| 25 | | | D | | | | | | | | | | | | | | | |
| 26 | | | E | | | | | | | | | | | | | | | |
| 14 | | | A | | | | | | | | | | | | | | | |
| 15 | | | В | | | | | | | | | | | | | | | |
| 16 | Counterparty credit risk | | С | | | | | | | | | | | | | | | |
| 27 | | | D | | | | | | | | | | | | | | | |
| 28 | | | E | | | | | | | | | | | | | | | |
| 17 | | | A | | | | | | | | | | | | | | | |
| 18 | | | В | | | | | | | | | | | | | | | |
| 19 | All other exposures | | C | | | | | | | | | | | | | | | |
| 29 | | | D | | | | | | | | | | | | | | | |
| 30 | | | E | | | | | | | | | | | | 1 | | | |

| FSA047 Daily Flows Part 1 - Memo Items | B Date + 1 | C Date + 2 | n Date + n |
|--|----------------------|----------------------|--------------------------|
| 1 Non-dated capital resources | | | |

- 1 Non-dated capital resources
- 2 Bank of England liquidity facilities
- 3 Other central bank liquidity facilities
- 4 Prior period's peak intra-day collateral used for UK settlement and clearing systems
- 5 Prior period's peak intra-day collateral used for settlement and clearing systems outside the UK

Part 2 - Security, transferable whole-loan and commodity flows

- 6 Liquid asset buffer-eligible securities
- 7 Other high quality central bank, supranational and central government debt
- 8 US GSE/GSA securities
- 9 Own-name securities and transferable whole-loans
- 10 High quality asset-backed securities
- 11 High quality covered bonds
- 12 Securities issued by group entities
- 13 High quality corporate bonds (UK credit institutions)
- 14 High quality corporate bonds (non-UK credit institutions)
- 15 High quality corporate bonds (excluding credit institutions)
- 16 Equities included in major indices
- 17 Other securities and commodities

| A Date + 1 | B Date + 2 | n Date + n |
|----------------------|----------------------|------------------------------|
| | | |
| | | |
| | | |
| | | |
| | | |
| | | |
| | | |
| | | |
| | | |
| | | |
| | | |
| | | |

Part 3 - Wholesale asset cash flows

- 18 Designated money market funds
- 19 Liquid asset buffer-eligible central bank reserves and deposits
- 20 Lending to group entities
- 21 Lending to UK credit institutions
- 22 Lending to non-UK credit institutions
- 23 Own account security cash flows
- 24 Notional flows of own-name securities and transferable whole-loans
- 25 Reverse repo (items reported in line 6)
- 26 Reverse repo (items reported in lines 7 and 8)
- 27 Reverse repo (items reported in lines 10 and 11)
- 28 Reverse repo (items reported in lines 13, 14 and 15)
- 29 Reverse repo (items reported in line 16)
- 30 Reverse repo (items reported in lines 9, 12 and 17)

Part 4 - Other asset cash flows

- 31 Non-retail lending exposures
- 32 Retail lending exposures
- 33 SSPE asset cash flows

Part 5 - Repo cash flows

- 34 Repo (items reported in line 6)
- 35 Repo (items reported in lines 7 and 8)
- 36 Repo (items reported in lines 10 and 11)
- 37 Repo (items reported in lines 13, 14 and 15)
- 38 Repo (items reported in line 16)
- 39 Repo (items reported in lines 9, 12 and 17)

| 1 | | ••• | |
|---|--|-----|--|
| | | | |
| | | | |
| | | | |
| | | | |

Part 6 - Wholesale liability cash flows

- 40 Primary issuances - senior securities
- 41 Primary issuances - dated subordinated securities
- 42 Primary issuances - structured notes
- 43 Covered bonds
- Group entities 44
- UK credit institutions 45
- 46 Non-UK credit institutions
- 47 Governments, central banks and supranationals
- 48 Non-credit institution financials
- 49 Non-financial large enterprises - Type A
- Conditional liabilities pre-trigger contractual profile 50
- 51 SSPE liability cash flows

Part 7 - Other liability cash flows

- Non-financial large enterprises Type B 52
- 53 SME deposits
- 54
- Retail deposits Type A Retail deposits Type B 55
- 56 Client / brokerage free cash

Part 8 - Off balance sheet flows and balances

57 Principal FX cash flows (including currency swaps)

| - | | |
|---|---------|--|
| | | |
| | | |
| | | |
| | ••• | |
| | | |
| | ••• | |




FSA048 Enhanced Mismatch Report Part 1 - Memo items

2



1 Non-dated capital resources



- Bank of England liquidity facilities Other central bank liquidity facilities Prior period's peak intra-day collateral used for UK settlement and clearing systems 3 4
- эузенны Prior period's peak intra-day collateral used for settlement and clearing systems outside the UK 5

| Part 2 - 5 6 7 8 9 10 11 12 13 | iecurity, transferable whole-loan and commodity flows Liquid asset buffer-eligible securities Other high quality central bank, supranational and central government debt US GSE/GSA securities Own-name securities and transferable whole-loans High quality asset-backed securities High quality covered bonds Securities issued by group entities High quality corporate bonds (UK credit institutions) | A Unencumbered position | B Open maturity | C <= 2 weeks | D 2 weeks <=1 month | E > 1 month <= 3 months | F > 3 months <= 6 months | G > 6 months <= 1 year | H > 1 year <= 2 years | J > 5 years |
|--|---|-------------------------------|------------------------------------|-----------------|---------------------------|-------------------------------|--------------------------------|------------------------------|-----------------------------|----------------|
| 14 15 16 17 | High quality corporate bonds (non-UK credit institutions) High quality corporate bonds (excluding credit institutions) Equities included in major indices Other securities and commodities | | | | | | | | | |
| Part 3 - V | Vholesale asset cash flows | Non defined maturity | Repo/Reverse with open maturity | | | | | | | |
| 18 19 20 21 22 23 24 25 26 27 28 | Designated money market funds Liquid asset buffer-eligible central bank reserves and deposits Lending to group entities Lending to UK credit institutions Own account security cash flows Notional flows of own-name securities and transferable whole-loans Reverse repo (items reported in lines 0) Reverse repo (items reported in lines 10 and 11) Reverse repo (items reported in lines 10 and 11) Reverse repo (items reported in lines 10 and 11) | | | | | | | | | |
| 29 30 | Reverse repo (items reported in line 16) Reverse repo (items reported in lines 9, 12 and 17) | | | | | | | | | |
| Part 4 - 0 | Other asset cash flows | | | | | | | | | |
| 31 | Non-retail lending exposures | | | | | | | | | |

| 31 | Non-retail lending exposures | | | | | |
|----|------------------------------|--|--|--|--|--|
| 32 | Retail lending exposures | | | | | |
| 33 | SSPE asset cash flows | | | | | |

Part 5 - Repo cash flows

| 34 Repo (ite | ems reported in line 6) |
|--------------|-------------------------|
|--------------|-------------------------|

- 35 Repo (items reported in lines 7 and 8)
- 36 37
- Repo (items reported in lines 10 and 11) Repo (items reported in lines 13, 14 and 15) Repo (items reported in line 16) Repo (items reported in lines 9, 12 and 17) 38 39

Part 6 - Wholesale liability cash flows

40 Primary issuances - senior securities

- 41 Primary issuances - dated subordinated securities 42 Primary issuances - structured notes
- 43 Covered bonds
- 44
- Group entities UK credit institutions 45
- 46 Non-UK credit institutions
- 47 Governments, central banks and supranationals
- 48 Non-credit institution financials
- 49 Non-financial large enterprises - Type A
- 50 Conditional liabilities pre-trigger contractual profile
- 51 SSPE liability cash flows

Part 7 - Other liability cash flows


| 52 | Non-financial large enterprises - Type B |
|----|--|
| 53 | SME deposits |

- Retail deposits Type A
- 54 55 Retail deposits - Type B





Undrawn balances





Principal FX cash flows (including currency swaps)

- 57 58 Committed facilities received
- 59 Secured facilities provided - liquidity buffer securities
- 60 Secured facilities provided - other securities
- 61 Unsecured facilities provided - credit institutions
- 62 Unsecured stand-by facilities provided - firm's SSPEs Unsecured stand-by facilities provided - entities other than credit institutions and 63
- firm's SSPEs
- Unsecured facilities provided by firm's SSPEs to third parties Unsecured facilities provided entities other than credit institutions Overdraft and credit card facilities provided 64
- 65 66
- 67
- 68
- Pipeline lending commitments Contingent obligations to repurchase assets financed through third parties 69 Other commitments and contingent facilities provided

Part 9 - Downgrade triggers

70 Asset put-backs from third party vehicles

| 71 | Conditional liabilities | | | |
|----|-------------------------|--|--|--|

- Over the counter (OTC) derivative triggers Other contingent liabilities 72 73

Part 10 - Derivatives margining and exposure

| | | | Collateral market | | | exposure - | e |
|----|---------------------------------|--------------|-------------------|---|----------------|------------|---|
| | | Cash nominal | value | | Initial margin | margined | n |
| 74 | OTC derivative margin given | | | | | | Т |
| 75 | Exchange traded margin given | | | | | | |
| 76 | OTC derivative margin received | | | | | | Т |
| 77 | Exchange traded margin received | | | | | | _ |
| | | | | - | | | |

- Part 11 Assets included in Part 2 that are held under re-hypothecation rights

 78
 Liquid asset buffer-eligible securities

 79
 Other high quality central bank, supranational and central government debt

 80
 US GSE/GSA securities

 - 81
 - High quality asset-backed securities 82
 - 83 84 High quality covered bonds Securities issued by group entities

 - 85 High quality corporate bonds (UK credit institutions)
 - High quality corporate bonds (non-UK credit institutions) 86 87
 - High quality corporate bonds (excluding credit institutions) 88 Equities included in major indices
 - 89 Other securities and commodities

| Customer Dalan | Je |
|----------------|----|
| | |
| | |
| | |
| | |
| | |
| | |
| | |

Customer belener













в


1 notch







| | | | | Í |
|--|--|--|--|---|
| | | | | |
| | | | | |
| | | | | |



| C 2 notches | D 3 notches | E 4 notches | F 5 notches | G 6 notches | H 7 notches | I 8 notches | J 9 notches | K 10 notches |
|----------------|----------------|----------------|----------------|----------------|----------------|----------------|----------------|-----------------|
| | | | | | | | | |
| | | | | | | | | |
| | | | | | | | | |
| | | | | | | | | |

| MTM | MTM |
|------------|-------|
| exposure - | expos |
| margined | non m |
| | |
| | |
| | |

| xposure - largined | exposure - non margined |
|-----------------------|----------------------------|
| | |
| | |
| | |

FSA049 Intentionally left blank

FSA050 Liquidity Buffer Qualifying Securities

A Issuer Market value of identifiable securities or security baskets

| 1 | Australia | |
|----|---|--|
| 2 | Austria | |
| 3 | Belgium | |
| 4 | Canada | |
| 5 | Denmark | |
| 6 | Finland | |
| 7 | France | |
| 8 | Germany | |
| 9 | Ireland | |
| 10 | Italy | |
| 11 | Japan | |
| 12 | Luxembourg | |
| 13 | Norway | |
| 14 | Netherlands | |
| 15 | Portugal | |
| 16 | Slovenia | |
| 17 | Spain | |
| 18 | Sweden | |
| 19 | Switzerland | |
| 20 | United Kingdom | |
| 21 | United States of America | |
| 22 | Other | |
| 23 | Designated multilateral development bank(s) | |
| 04 | Conoral Colletoral Europa | |

24 General Collateral - Europe

FSA051 Funding Concentration

| Α | В | С |
|--------------|--------|---------------------------|
| | | Weighted average residual |
| Counterparty | Amount | maturity |

Part 1 - Wholesale deposits

| 1 | | |
|----|--|--|
| 2 | | |
| 3 | | |
| 4 | | |
| | | |
| | | |
| - | | |
| 28 | | |
| 29 | | |
| 30 | | |

Part 2 - Repo Funding

| 1 | | |
|----|--|--|
| 2 | | |
| 3 | | |
| 4 | | |
| | | |
| | | |
| | | |
| 28 | | |
| 29 | | |
| 30 | | |
| | | |

Pricing Data

Wholesale Liabilities (Raised during the week or month ending with the reporting date)

| Α | В | С | D | E | F | G | Н | I | J |
|-----------|------------|------------|------------|-----------|-------------|----------|-----------|--------|--------|
| ≥ 1 month | ≤ 3 months | > 3 months | ≤ 6 months | > 6 month | is ≤ 1 year | > 1 year | ≤ 2 years | > 2 y | /ears |
| Spread | Volume | Spread | Volume | Spread | Volume | Spread | Volume | Spread | Volume |

GBP

 1
 Cash deposits
 Image: Construction of the securities
 Image: Construction of the securities including ABCP
 Image: Conse

US dollars

| 5 | Cash deposits | | | | | |
|---|--|--|--|--|--|--|
| 6 | Senior unsecured securities | | | | | |
| 7 | Covered bonds | | | | | |
| 8 | Asset backed securities including ABCP | | | | | |

Euro

| 9 | Cash deposits | | | | | |
|----|--|--|--|--|--|--|
| 10 | Senior unsecured securities | | | | | |
| 11 | Covered bonds | | | | | |
| 12 | Asset backed securities including ABCP | | | | | |

Retail, SME and large enterprises Type B Funding

Part 1 - Retail deposits (Type A and Type B)

- 1 Current and / or transactional accounts
- 2 Tax-advantaged savings accounts
- 3 On demand or instant access accounts
- 4 Fixed term accounts
- 5 Fixed notice accounts

Part 2 - SME and large enterprises Type B

- 6 Current and / or transactional accounts
- 7 Tax-advantaged savings accounts
- 8 On demand or instant access accounts
- 9 Fixed term accounts
- 10 Fixed notice accounts

Part 3 - Deposit insurance schemes such as FSCS

- 11 Deposits covered by deposit insurance schemes such as FSCS
- 12 Deposits **not** covered by deposit insurance schemes such as FSCS

| Α | В |
|------------|------------|
| Outstandir | ng Balance |
| Туре А | Туре В |
| | |
| | |
| | |
| | |
| | |

A B Outstanding Balance Type A Type B

| e A | Туре В |
|-----|--------|
| | |
| | |
| | |
| | |
| | |

FSA054 Currency analysis

| | | Α | В |
|----|-------|----------|---------------|
| | | Assets (| Liabilities (|
| | | %) | %) |
| 1 | GBP | | |
| 2 | USD | | |
| 3 | EUR | | |
| 4 | JPY | | |
| 5 | CHF | | |
| 6 | CAD | | |
| 7 | SEK | | |
| 8 | NOK | | |
| 9 | DKK | | |
| 10 | AUD | | |
| 11 | HKD | | |
| 12 | ZAR | | |
| 13 | Other | | |

Systems and controls questionnaire

Part 1 - Overall Framework

1 Does your firm have a liquidity risk management framework in place? (If you answer no above, leave the remaining data elements blank)

Part 2 - Systems and controls

- 2 Are processes, strategies and systems for liquidity risk assessment incorporated into the framework?
- 3 Is the framework documented?
- 4 Do you consider institution specific and market wide stresses and their impact upon your assets?
- 5 Do you consider your ability to raise funds under stressed market circumstances as adequate?

Part 3 - Stress testing

- 6 Does your firm undertake stress testing on your liquidity risk model?
- 7 Is your approach to stress testing documented?
- 8 How many times throughout the year do you conduct stress tests?

Part 4 - Contingency funding plans

- 9 Do you have an appropriate contingency funding plan in place?
- 10 How frequently is this plan updated? (Monthly/ Quarterly/ Semi- annually/ Annually/ less than once a year)
- 11 How many times has this plan been updated in the past 12 months?

Part 5 - Senior management oversight

- 12 Is the governing body / senior management actively involved in reviewing and updating the liquidity risk management approach?
- 13 How frequently does the governing body / senior management formally review the liquidity risk management approach? (Monthly/ Quarterly/ Semi- annually/ Annually/ less than once a year)
- 14 Is an appropriate process in place for capturing, managing and escalating liquidity risk issues?
- 15 Does the governing body approve stress tests and contingency funding plans?

Part 6 - Provisions on measurement and management


In your liquidity risk management do you consider:

- 16 Pricing liquidity risk?
- 17 Intra-day liquidity risk management?
- 18 Management of collateral positions?
- 19 How liquidity is managed across legal entities, business lines and currencies?
- 20 Funding diversification and market access?

| | A | |
|---|---|--|
| | | |
| | | |
| t | | |
| | | |
| | | |
| 5 | | |







Securitisation: Trading book

General

| Gei | licial | |
|-----|--|---|
| | | Α |
| 1 | Location of the most recent Pillar 3 disclosures for securitisation (BIPRU 11.5.17R) | |
| 21 | Additional capital requirements (BIPRU 7.2.48IG) | |

Non-correlation trading portfolio securitisations

Transaction level information - Where the firm is an originator or sponsor

| | А | в | С | D | E | F | 0 | Р |
|---|-----------------|--------------|--------------|---------------------|----------------------|------------|--------------|------------------|
| | | | | | | | Retention of | Method of |
| | Programme name | Asset Class | Originator's | Investors' Interest | Location of Investor | | | retention of net |
| | r togramme name | 713301 01033 | Interest | investors interest | Reports | on FSA001? | interest (% | economic |
| 3 | | | | | | | to 2dp) | interest |
| 1 | 1 | | | | | | | |
| | | | | | | | | |
| r | 1 | | | | | | | |

Risk positions - standardised exposures (net positions)

| _ | | | Α | В | С | D | E | F |
|----|--------------------------|------------------|------|------|------|---|------------------------------|----------------------------|
| | | | CQS1 | CQS2 | CQS3 | CQS4 (only for credit assessments other than short- term credit assessments) | All other credit assessments | Deductions from capital |
| 31 | Originator | Securitisation | | | | | | |
| 32 | Originator | Resecuritisation | | | | | | |
| 33 | Sponsor | Securitisation | | | | | | |
| 34 | Sponsor | Resecuritisation | | | | | | |
| 35 | Counterparty credit risk | Securitisation | | | | | | |
| 36 | Counterparty credit fisk | Resecuritisation | | | | | | |
| 37 | All other exposures | Securitisation | | | | | | |
| 38 | An other exposures | Resecuritisation | | | | | | |

Risk positions - IRB exposures (net positions)

| _ | | | в | С | D | E | F | G | н | I | J | к | L | м | N | Р | 0 |
|----------|--------------------------|---|---------|------|------|---------|------|------|---------|------|------|-------|-------|------------------------------|------------------------|----------------------------------|-------------------------|
| | | | CQS1 | | | CQS4 | | | CQS7 | | | | | Below CQS11 | Supervisory formula | Supervisory | |
| | | | ST CQS1 | CQS2 | CQS3 | ST CQS2 | CQS5 | CQS6 | ST CQS3 | CQS8 | CQS9 | CQS10 | CQS11 | All other credit assessments | (F | formula (Capital Requirement) | Deductions from capital |
| 8 | | A | | | | | | | | | | | | | | | |
| 9 | | В | | | | | | | | | | | | | | | |
| 10 | Originator | C | | | | | | | | | | | | | | | |
| 23 | | D | | | | | | | | | | | | | | | |
| 24 | | E | | | | | | | | | | | | | | | |
| 11 | | A | | | | | | | | | | | | | | | |
| 12 | | В | | | | | | | | | | | | | | | |
| 13 | Sponsor | C | | | | | | | | | | | | | | | |
| 25 26 | | D | | | | | | | | | | | | | | | |
| 20 | | E | | | | | | | | | | | | | | | |
| 14 | | B | | | | | | | | | | | | | | | |
| 16 | Counterparty credit risk | C | | | | | | | | | | | | | | | |
| 27 | Counterparty credit lisk | D | | | | | | | | | | | | | | | |
| 27 28 17 | | 5 | | | | | | | | | | | | | | | |
| | | A | | | | | | | | | | | | | | | |
| 18 | | B | | | | | | | | | | | | | | | |
| 19 | All other exposures | C | | | | | | | | | | | | 1 | | | |
| 29 | | D | | | | | | | | | | | | 1 | | | |
| 30 | | F | | | | | | | | | | | | | | | |
| 55 L | | - | | | | | | | | | | | | | | | |

Total capital requirement (net long positions plus net short positions) broken down by underlying assets

| | | Α |
|----|-----------------------|---------------------|
| | | Capital requirement |
| 39 | Residential mortgages | |
| 40 | Commercial mortgages | |
| 41 | Credit cards | |
| 42 | Leasing | |
| 43 | Loans to corporates | |
| 44 | Consumer loans | |
| 45 | Trade receivables | |
| 46 | Securitisations | |
| 47 | Other | |

Correlation trading portfolio positions

Risk positions - standardised exposures (net positions)

| | | Α | В | С | D | E | F |
|----|--------------------------|------|------|------|--|------------------------------|----------------------------|
| | | CQS1 | CQS2 | CQS3 | CQS4 (only for credit assessments other than short-term credit assessments) | All other credit assessments | Deductions from capital |
| 48 | Originator | | | | | | |
| 49 | Sponsor | | | | | | |
| 50 | Counterparty credit risk | | | | | | |
| 51 | All other exposures | | | | | | |

Risk positions - IRB exposures (net positions)

| | | | в | С | D | E | F | G | н | I | J | к | L | м | N | Р | 0 |
|--|--------------------------|---|---------|------|------|---------|------|------|---------|------|------|-------|-------|------------------------------|--------------------------------|-------------------------------|-------------------------|
| Γ | | | CQS1 | | | CQS4 | | | CQS7 | | | | | Below CQS11 | Supervisory | Supervisory | |
| | | | ST CQS1 | CQS2 | CQS3 | ST CQS2 | CQS5 | CQS6 | ST CQS3 | CQS8 | CQS9 | CQS10 | CQS11 | All other credit assessments | formula (Exposure Value) | formula (Capital requirement) | Deductions from capital |
| 52 | | A | | | | | | | | | | | | | | | |
| 53 | Originator | В | | | | | | | | | | | | | | | |
| 54 55 56 57 58 59 60 61 | | С | | | | | | | | | | | | | | | |
| | Sponsor | A | | | | | | | | | | | | | | | |
| | | В | | | | | | | | | | | | | | | |
| | | С | | | | | | | | | | | | | | | |
| | | A | | | | | | | | | | | | | | | |
| | Counterparty credit risk | В | | | | | | | | | | | | | | | |
| | | С | | | | | | | | | | | | | | | |
| | | A | | | | | | | | | | | | | | | |
| 62 | All other exposures | В | | | | | | | | | | | | | | | |
| 63 | | С | | | | | | | | | | | | | | | |

FIN066 - Capital adequacy (for collective portfolio management firms) (This data item applies only to FCA-authorised persons)

| 12 Other T2 capital elements 13 Deductions / Adjustments from T2 14 TOTAL 15 OWN FUNDS Regulatory capital tests 0 Own funds test for collective portfolio management firms 16 Own funds 17 Funds under management requirement and 18 Fixed overheads requirement 19 + (either) Professional negligence capital requirement 20 + (or) PII capital requirement 21 Total capital requirement | | Regulatory Capital | А |
|---|-----|--|---|
| 2 Share premium 3 Retained earnings 4 Other reserves 5 All other CET1 capital elements 6 Deductions / Adjustments from CET1 7 TOTAL 8 AT1 Capital elements 9 Deductions / Adjustments from AT1 10 TOTAL Tier 2 11 Subordinated loans 12 Other T2 capital elements 13 Deductions / Adjustments from T2 14 TOTAL Regulatory capital tests 15 OWN FUNDS If igner of: 17 Funds under management requirement and and Fixed overheads requirement 19 + (either) Professional negligence capital requirement 20 + (or) Pil capital requirement 21 Total capital requirement | | | |
| 3 Retained earnings 4 Other reserves 5 All other CET1 capital elements 6 Deductions / Adjustments from CET1 7 TOTAL 8 AT1 Capital elements 9 Deductions / Adjustments from AT1 10 TOTAL Tier 2 11 Subordinated loans 12 Other T2 capital elements 13 Deductions / Adjustments from T2 14 TOTAL Regulatory capital tests 0wn funds test for collective portfolio management firms 16 Own funds test for collective portfolio management firms 17 Funds under management requirement and Tiand 18 Fixed overheads requirement 19 + (either) Professional negligence capital requirement 20 + (or) Pli Capital requirement 21 Total capital requirement | | | |
| 4 Other reserves Image: Second S | | | |
| 5 All other CET1 capital elements 6 Deductions / Adjustments from CET1 7 TOTAL 8 AT1 Capital elements 9 Deductions / Adjustments from AT1 10 TOTAL Tier 2 11 Subordinated loans 12 Other T2 capital elements 13 Deductions / Adjustments from T2 14 TOTAL Regulatory capital tests 16 Own funds test for collective portfolio management firms 16 Own funds Itights requirement and Fixed overheads requirement 18 Fixed overheads requirement 19 + (either) Professional negligence capital requirement 20 + (or) Pli capital requirement 21 Total capital requirement 21 Total capital requirement | | | |
| 6 Deductions / Adjustments from CET1 7 TOTAL 8 AT1 Capital elements 9 Deductions / Adjustments from AT1 10 TOTAL Tier 2 11 Subordinated loans 12 Other T2 capital elements 13 Deductions / Adjustments from T2 14 TOTAL Regulatory capital tests 15 OWN FUNDS Migher of: 17 Funds under management requirement and 18 Fixed overheads requirement 19 + (either) Professional negligence capital requirement 20 + (or) Pli capital requirement 21 Total capital requirement | | | |
| 7 TOTAL 8 AT1 Capital elements 9 Deductions / Adjustments from AT1 10 TOTAL Tier 2 11 Subordinated loans 12 Other T2 capital elements 13 Deductions / Adjustments from T2 14 TOTAL Total Total Tier 2 Tier 2 Tier 2 Other T2 capital elements 12 Other T2 capital elements from T2 14 TOTAL TotaL Regulatory capital tests Own FUNDS Tiltigher of: Tight colspan="2">Tight colspan="2"Tight colspan="2"Tigh | | | |
| Additional Tier 1 8 AT1 Capital elements 9 Deductions / Adjustments from AT1 10 TOTAL Tier 2 11 Subordinated loans 12 Other T2 capital elements 13 Deductions / Adjustments from T2 14 TOTAL TotAL Regulatory capital tests OWN FUNDS Tends under management requirement and If iter of: TotAL TotAL If iter of: If iter or iter | | | |
| 8 AT1 Capital elements 9 Deductions / Adjustments from AT1 10 TOTAL Tier 2 11 Subordinated loans 12 Other T2 capital elements 13 Deductions / Adjustments from T2 14 TOTAL 15 OWN FUNDS Regulatory capital tests 16 Own funds test for collective portfolio management firms 17 Funds under management requirement and 18 Fixed overheads requirement 19 + (either) Professional negligence capital requirement 20 + (or) PII capital requirement 21 Total capital requirement | 7 | TOTAL | |
| 9 Deductions / Adjustments from AT1 10 TOTAL 7 Tier 2 11 Subordinated loans 12 Other T2 capital elements 13 Deductions / Adjustments from T2 14 TOTAL 15 OWN FUNDS Image: Subordinate loans Image: Subordinate loans Image: Subordinate loans 13 Deductions / Adjustments from T2 14 TOTAL 15 OWN FUNDS Image: Subordinate loans Image: | | Additional Tier 1 | |
| 10 TOTAL Tier 2 11 Subordinated loans 12 Other T2 capital elements 13 Deductions / Adjustments from T2 14 TOTAL 15 OWN FUNDS Regulatory capital tests Own funds test for collective portfolio management firms 16 Own funds 17 Funds under management requirement and 18 Fixed overheads requirement 19 + (either) Professional negligence capital requirement 20 + (or) PII capital requirement 21 Total capital requirement | 8 | AT1 Capital elements | |
| 10 TOTAL Tier 2 11 Subordinated loans 12 Other T2 capital elements 13 Deductions / Adjustments from T2 14 TOTAL 15 OWN FUNDS Regulatory capital tests Own funds test for collective portfolio management firms 16 Own funds 17 Funds under management requirement and 18 Fixed overheads requirement 19 + (either) Professional negligence capital requirement 20 + (or) PII capital requirement 21 Total capital requirement | 9 | Deductions / Adjustments from AT1 | |
| 11 Subordinated loans 12 Other T2 capital elements 13 Deductions / Adjustments from T2 14 TOTAL 15 OWN FUNDS Regulatory capital tests Own funds test for collective portfolio management firms 16 Own funds Higher of: 17 Funds under management requirement and 18 Fixed overheads requirement 19 + (either) Professional negligence capital requirement 20 + (or) PII capital requirement 21 Total capital requirement | 10 | | |
| 11 Subordinated loans 12 Other T2 capital elements 13 Deductions / Adjustments from T2 14 TOTAL 15 OWN FUNDS Regulatory capital tests Own funds test for collective portfolio management firms 16 Own funds Higher of: 17 Funds under management requirement and 18 Fixed overheads requirement 19 + (either) Professional negligence capital requirement 20 + (or) PII capital requirement 21 Total capital requirement | | Tier 2 | |
| 12 Other T2 capital elements 13 Deductions / Adjustments from T2 14 TOTAL 15 OWN FUNDS Regulatory capital tests 0 Own funds test for collective portfolio management firms 16 Own funds 17 Funds under management requirement and 18 Fixed overheads requirement 19 + (either) Professional negligence capital requirement 20 + (or) PII capital requirement 21 Total capital requirement | 11 | | |
| 13 Deductions / Adjustments from T2 14 TOTAL 15 OWN FUNDS Regulatory capital tests Norm funds test for collective portfolio management firms 16 Own funds test for collective portfolio management firms 16 Own funds If index under management requirement and 17 Funds under management requirement and 18 Fixed overheads requirement 19 + (either) Professional negligence capital requirement 20 + (or) PII capital requirement 21 Total capital requirement | | | |
| 14 TOTAL 15 OWN FUNDS Regulatory capital tests Regulatory capital tests Own funds test for collective portfolio management firms 16 Own funds Higher of: 17 Funds under management requirement and 18 Fixed overheads requirement 19 + (either) Professional negligence capital requirement 20 + (or) PII capital requirement 21 Total capital requirement | | | |
| 15 OWN FUNDS Regulatory capital tests Own funds test for collective portfolio management firms 16 Own funds If in the second s | | | |
| Regulatory capital tests Own funds test for collective portfolio management firms 16 Own funds Integration of the second sec | 1-1 | | L |
| Own funds test for collective portfolio management firms 16 Own funds Higher of: 17 Funds under management requirement and 18 Fixed overheads requirement 19 + (either) Professional negligence capital requirement 20 + (or) PII capital requirement 21 Total capital requirement | 15 | OWN FUNDS | |
| 16 Own funds Higher of: 17 Funds under management requirement and 18 Fixed overheads requirement 19 + (either) Professional negligence capital requirement 20 + (or) PII capital requirement 21 Total capital requirement | | Regulatory capital tests | |
| 16 Own funds Higher of: 17 Funds under management requirement and 18 Fixed overheads requirement 19 + (either) Professional negligence capital requirement 20 + (or) PII capital requirement 21 Total capital requirement | | Own funds test for collective portfolio management firms | |
| 17 Funds under management requirement and 18 Fixed overheads requirement 19 + (either) Professional negligence capital requirement 20 + (or) PII capital requirement 21 Total capital requirement | 16 | | |
| and 18 Fixed overheads requirement 19 + (either) Professional negligence capital requirement 20 + (or) PII capital requirement 21 Total capital requirement | | Higher of: | |
| 18 Fixed overheads requirement 19 + (either) Professional negligence capital requirement 20 + (or) PII capital requirement 21 Total capital requirement | 17 | | |
| 19 + (either) Professional negligence capital requirement 20 + (or) PII capital requirement 21 Total capital requirement | 10 | | |
| 20 + (or) PII capital requirement 21 Total capital requirement | | | |
| 21 Total capital requirement | | | |
| | | | |
| | 22 | Surplus / deficit of own funds | |

| | Liquid assets test | |
|----|------------------------------------|--|
| 23 | Liquid assets requirement | |
| 24 | Liquid assets held | |
| 25 | Surplus / deficit of liquid assets | |
| | | |

Professional indemnity insurance

26 Specify whether your firm holds additional own funds or PII in accordance with regulatory requirements

27 If PII is held, provide the following policy details

| | A PII basic info | B rmation | С | D | E | F | G | н | I | J | к | L |
|------------|-----------------------|------------------------|------------|-----------------|--|---------------------------------|--|------------------------------------|--|---------------------------------|---|------------------------------------|
| | | | | | | Required I | ndemnity Limits | | | Indemni | ty Limits | |
| PII policy | Annualised premium | Insurer (from list) | Start date | Renewal date | Single Indemnity limits: Sterling/ Euros or Unlimited | Single Limit of Indemnity | Aggregate Indemnity Limit in: Sterling/ Euros or Unlimited | Aggregate Limit of Indemnity | Single Indemnity limits: Sterling/ Euros or Unlimited | Single Limit of Indemnity | Aggregate Indemnity Limit in: Sterling/ Euros or Unlimited | Aggregate Limit of Indemnity |
| | 1 | | | | | | | | | | | |

| М | N | 0 |
|-----------------|------------|------------|
| PII detailed in | nformation | |
| Business | Policy | Policy |
| line | excess | exclusions |



FIN067 - Capital adequacy - supplemental (for collective portfolio management investment firms subject to IFPRU) (This data item applies only to FCA-authorised persons)

| 1 | Regulatory capital tests Own funds | A |
|----|---|---|
| | Higher of: | |
| 2 | Higher of: Funds under management requirement |] |
| | and | |
| 3 | Fixed overheads requirement | |
| 4 | + (either) Professional negligence capital requirement | |
| 5 | + (or) PII capital requirement | |
| 6 | Subtotal | |
| | and | |
| 7 | Own funds requirement | |
| 8 | Total requirement | |
| 9 | Surplus / (deficit) of financial resources | |
| | Liquid assets test | |
| 10 | Liquid assets requirement | |
| 11 | Liquid assets held | |
| 12 | Surplus / deficit of liquid assets | |
| 13 | Professional indemnity insurance Specify whether your firm holds additional own funds or PII | |
| | in accordance with regulatory requirements | |
| 14 | If PII is held, provide the following policy details | |

С

Start date Renewal

Α

PII policy Annualised

1

PII basic information

в

Insurer

Е

F

Required Indemnity Limits

Single Single Limit Aggregate Aggregate

G

D

| м | Ν | 0 |
|------------------|------------------|----------------------|
| PII detailed in | nformation | |
| Business line | Policy excess | Policy exclusions |

L

κ

Single Limit Aggregate Aggregate

| premium | (from list) | date | Indemnity limits: Sterling/ Euros or Unlimited | of Indemnity | Indemnity Limit in: Sterling/ Euros or Unlimited | Limit of Indemnity | Indemnity limits: Sterling/ Euros or Unlimited | of Indemnity | Indemnity Limit in: Sterling/ Euros or Unlimited | Limit of Indemnity | line | e |
|---------|-------------|------|--|-----------------|--|-----------------------|--|-----------------|--|-----------------------|------|---|
| | | | | | | | | | | | | |

I.

Single

J

Indemnity Limits

н

FIN068 - Capital adequacy - supplemental (for collective portfolio management firms subject to BIPRU) (This data item applies only to FCA-authorised persons)

| | Regulator | y Capital | | | | | | | Α | |
|----------|----------------|---|---------------|----------------|----------------|---------------------|--------------------|------------------------|-----------------------|---------------------|
| | Core Equit | | | | | | | | - | |
| 1 | | pital instrumen | ts | | | | | | | |
| 2 | Share pren | | | | | | | | | |
| 3 4 | Retained e | | | | | | | | | |
| 4 5 | Other rese | rves ET1 capital ele | monte | | | | | | | |
| 6 | | s / Adjustments | | | | | | | | |
| 7 | TOTAL | , rajustinents | | | | | | | | |
| , | TOTAL | | | | | | | | I | 1 |
| | Additional | Tier 1 | | | | | | | | |
| 8 | AT1 Capita | al elements | | | | | | | | |
| 9 | | s / Adjustments | from AT1 | | | | | | | |
| 10 | TOTAL | | | | | | | | | |
| | | | | | | | | | | - |
| | Tier 2 | | | | | | | | - | |
| 11 | Subordinat | | | | | | | | | |
| 12 | | apital elements | | | | | | | | |
| 13 | | s / Adjustments | from T2 | | | | | | | |
| 14 | TOTAL | | | | | | | | | |
| | | | | | | | | | r | |
| 15 | OWN FUN | DS | | | | | | | | |
| | | | | | | | | | | |
| | Regulator | y capital tests | | | | | | | | |
| | rogulator | , ouplia toolo | | | | | | | | |
| | Own funds | test - AIFMD I | business | | | | | | | |
| 16 | Own funds | | | | | | | | | |
| | | | | | | | | | | |
| | Higher of: | | | | | | | | | |
| 17 | | under manage | ment require | ement | | | | | | |
| 10 | and | | | | | | | | | 1 |
| 18 19 | | overheads requertores and the professional ne | | ital requireme | | | | | | |
| 20 | | apital requirem | | ana requireme | ent | | | | | |
| 20 | | al requirement | ent | | | | | | | |
| 22 | | eficit of own fu | nds | | | | | | | |
| | ourpido / d | | 100 | | | | | | L | |
| | Liquid asse | ets test | | | | | | | | |
| 23 | | ets requirement | t | | | | | | | |
| 24 | Liquid asse | | | | | | | | | |
| 25 | Surplus / d | eficit of liquid a | ssets | | | | | | | |
| | | | | | | | | | | - |
| | MiFID busi | | | | | | | | - | r - |
| 26 | Own funds | | | | | | | | | |
| 27 | | apital requireme | ent | | | | | | | |
| 28 | Surplus (de | eficit) | | | | | | | | |
| | | | | | | | | | | |
| | Profession | nal indemnity | incurance | | | | | | | |
| 29 | | ether your firm | | onal own fund | ls or PII in a | cordance wi | th regulatory re | equirements | | 1 |
| | | | | | | | | | | |
| 30 | If PII is held | d, provide the f | ollowing poli | cy details | | | | | | |
| | | | | | | | | | | |
| | | A | В | С | D | E | F | G | н | I |
| | | PII basic info | rmation | | | | Denisti | de marite d'arts | | |
| | Dil nolio | Annualised | Insurer | Start date | Renewal | Single | | demnity Limits | | Single |
| | PII policy | premium | (from list) | Start uate | date | Single Indemnity | Single Limit of | Aggregate Indemnity | Aggregate Limit of | Single Indemnity |
| | | premium | (1011131) | | uale | limite | Indemnity | Limit in: | Indemnity | limite: |

limits:

Sterling/

Euros or

Unlimited

Indemnity

Limit in:

Sterling/

Euros or

Unlimited

Indemnity

limits:

Sterling/

Euros or

Unlimited

| M Pll detailed in | N Normation | 0 |
|----------------------|----------------|------------|
| Business | Policy | Policy |
| line | excess | exclusions |

J

Indemnity

κ

Limit in:

Sterling/

Euros or Unlimited

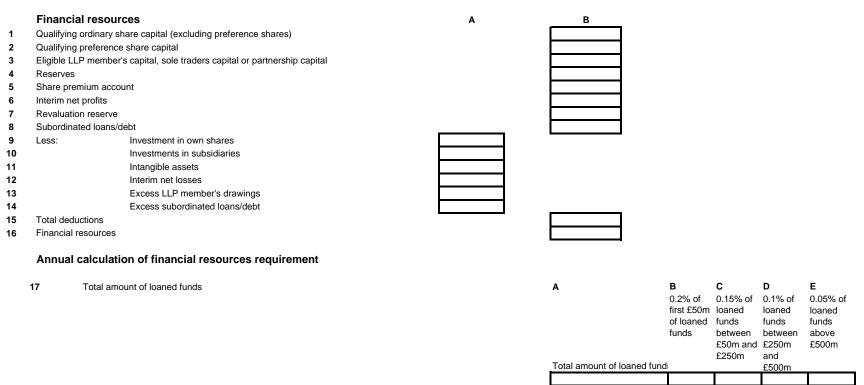
Indemnity Limits Single Limit Aggregate of Indemnity Limit of

L

Indemnity

[FCA] FIN069: Financial resources requirements for operators of an electronic system in relation to lending

Note: this data item must be completed in GBP (£) only



в

Α



19 Total financial resources requirement

Financial resources test

20 Surplus/Deficit of financial resources

[FCA] FIN070: Information on Peer-to-Peer agreements

Note: Questions 7A and 12G: Loan terms must be reported in months


| 1 | Number of investors |
|---|---------------------|
|---|---------------------|

- 2 Amount invested into loans
- Proportion invested into unsecured loans over the reporting period Average interest rate net of charges and expected defaults over the reporting period
- 4
- 5 Average expected default rate over the reporting period
- 6 Average actual default rate over the reporting period
- 7 Average term of new loans over the reporting period
- 8 Do you operate a contingency fund?

If the answer to 8 is "yes" complete the answers to 9 and 10, otherwise go to question 11

- 9 Total amount held in the contingency fund at the end of the reporting period
- 10 Amount held in the contingency fund as a proportion of total loans outstanding at the end of the reporting period
- 11 Do you allow investors to choose from different loan categories which have different rates of return and expected default rates?

| Α | В | С | D |
|------------------|------------------|------------------|------------------|
| | | Withdrawn during | |
| At start of the | New during the | the reporting | At end of the |
| reporting period | reporting period | period | reporting period |







If the answer to 11 is "no" then do not complete the reminder of the form

If the answer to 11 is "yes" please complete the following information for the loan categories attracting the greatest amount of money, starting with the category raising the greatest amount of investment over the reporting period, up to a maximum of ten.

12 Loan categories

| | Α | В | С | D | E | F | G |
|----|---|---|-----------------|--|--|--|--|
| | Total number of investors over the reporting period | Total amount invested over the reporting period | unsecured loans | Average interest rate net of charges and expected defaults over the reporting period | Average expected default rate over the reporting period | Average actual default rate over the reporting period | Average term over the reporting period |
| 1 | | | | | | | |
| 2 | | | | | | | |
| | | | | | | | |
| 10 | | | | | | | |